IPM 13/14 – P2 Introduction to AWT

Licenciatura em Ciência de Computadores

Miguel Tavares Coimbra



Summary

- The Abstract Window Toolkit (AWT)
- Components
- Containers

What is AWT?

- Stands for 'Abstract Window Toolkit'.
- Appeared in Java's first release in 1995.
- Objective:
 - Provide a toolkit for building user-interfaces.
 - Easy creation of windows and graphics.
 - Platform-independence.
- Currently 'replaced' by Swing.
 - But still nice for learning these concepts...



Abstraction layer

- Abstraction of the user-interface.
 - Uses the native interface.
- Problem (or advantage?).
 - GUIs look different on different OSs.
 - Swing draws their own components so they look the same in all OSs.
 - 'Heavier' layer of abstraction.
 - Swing looks.... ugly! (at least to some people such as this lecturer).

Some AWT concepts

Components

Graphical objects with implemented functionalities.

Containers

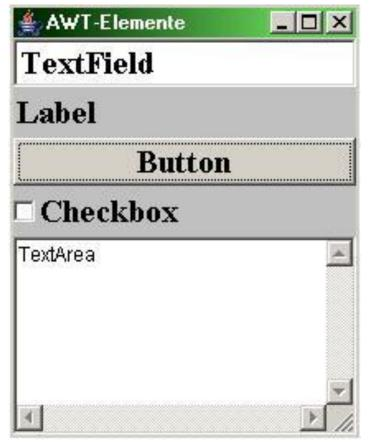
- Can hold other components.
- Layout Managers
 - Help containers draw their components.
- Events
 - Mechanisms for event processing.



Components

java.awt.Component

A component is an object having a graphical representation that can be displayed on the screen and that can interact with the user. Examples of components are the buttons, checkboxes, and scrollbars of a typical graphical user interface.



http://java.sun.com/j2se/1.4.2/docs/api/java/awt/Component.html

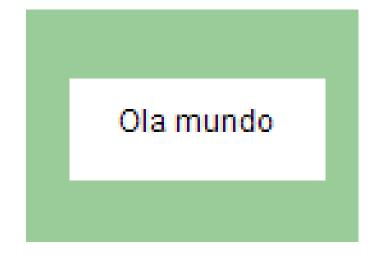
[Image adapted from Wikipedia]



Components: Label

- Provides a way to show written text.
- Properties:
 - Text
 - Alignment.
- Sample:

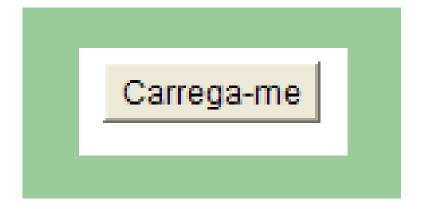
```
label = new Label();
label.setText("Ola mundo");
label.setAlignment(Label.CENTER);
```

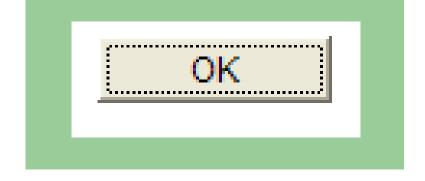


Components: Button

- Easy way to send 'action' commands (events)
- Properties:
 - Label
 - ActionCommand
- Sample:

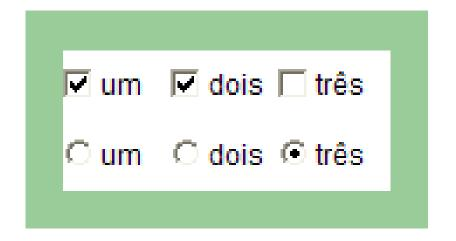
button = new Button(); button.setLabel("Carrega-me");





Component: CheckBox

- Implements a Boolean decision.
- Implements a choice amongst a group of options.
- Properties
 - Label
 - State
 - CheckboxGroup



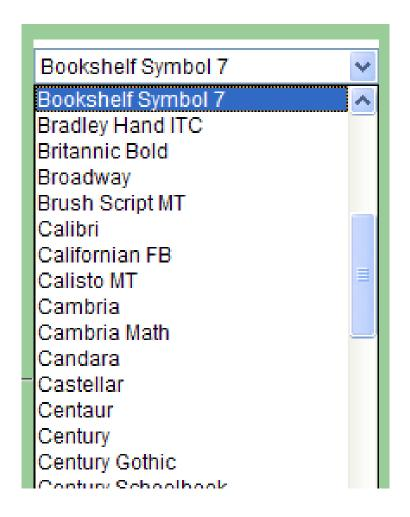
Components: TextComponent

- Allows text input.
- Two options:
 - TextField (one line)
 - TextArea (multi-line)
- Properties:
 - CaretPosition
 - Columns
 - Text
 - SelectionText



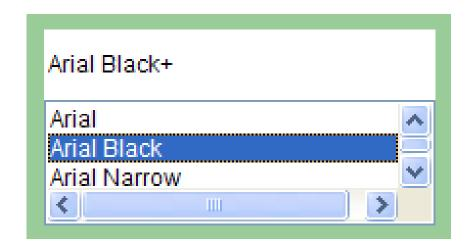
Components: Choice

- Allows the selection of one amongst several options (combobox).
- Methods
 - Add
 - Select
 - Remove



Components: List

- Allows single or multiple selection of options from a list.
- Properties
 - MultipleMode
- Methods
 - Add
 - Select
 - Remove
 - MakeVisible



Containers

- java.awt.Container
- A generic Abstract Window Toolkit(AWT) container object is a component that can contain other AWT components.
 - We can have containers inside containers.
 - Helps us create adaptable interfaces.
 - Uses LayoutManagers

Types of containers

- Applet
 - Top container for embedded graphical applications.
- Panel
 - Groups objects in an inner window.
- Frame
 - Groups objects in a top window.
- Window
 - Top borderless window.
- Other
 - ScrollPane
 - Dialog



Resources

- Developer Resources for Java Technology http://java.sun.com/
- Essentials of the Java programming language http://java.sun.com/developer/onlineTraining/Programming/BasicJava1/