VC 15/16 – TP15 Visual Feature Extraction

Mestrado em Ciência de Computadores

Mestrado Integrado em Engenharia de Redes e

Sistemas Informáticos

Miguel Tavares Coimbra

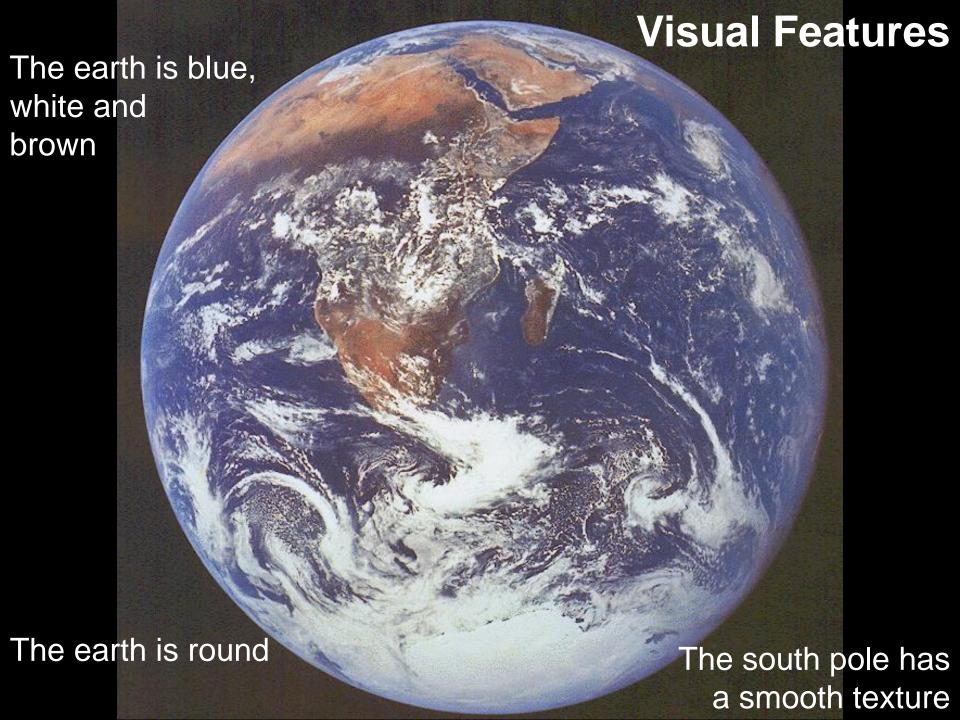


Outline

- Feature Vectors
- Colour
- Texture
- Shape

Topic: Feature Vectors

- Feature Vectors
- Colour
- Texture
- Shape



Visual Features

Features

- Measure specific characteristics.
- Numerical values.
- May have multiple values.

Visual Features

- Quantify visual characteristics of an image.
- Popular features.
 - Colour, Texture, Shape

Feature vector

- Feature F_i $F_i = [f_i]$
- Feature F_i with N values.

$$F_i = [f_{i1}, f_{i2}, ..., f_{iN}]$$


 Feature vector F with M features.

$$F = [F_1 \mid F_2 \mid \dots \mid F_M]$$

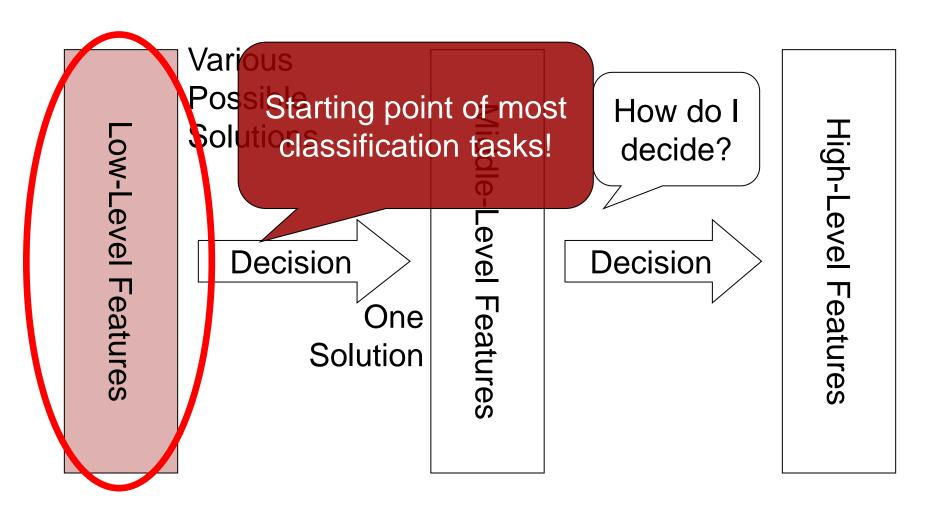
- Naming conventions for this module:
 - Elements of a feature vector are called coefficients.
 - Features may have one or more coefficients.
 - Feature vectors may have one or more features.

Low-level visual features

- Objective
- Directly reflect specific visual features.
 - Colour
 - Texture
 - Shape
 - Etc.



Features & Decisions





How to quantify visual features?

- Many possibilities!
- We need a standard.

MPEG-7 Standard

Developed by the Moving Pictures Expert Group.

"is a standard for describing the multimedia content data that supports some degree of interpretation of the information meaning, which can be passed onto, or accessed by, a device or a computer code"

[MPEG-7 Overview (version 10), ISO/IEC JTC1/SC29/WG11N6828]



The MPEG-7 standard

- Provides a rich set of standardized tools to describe multimedia content.
 - Computer annotation.
 - Human annotation.
- Audiovisual Description Tools
 - Descriptors
 - Descriptor Schemes
- Target functionality:
 - Efficient search, filtering and browsing of multimedia content.

Feature Vectors

MPEG-7 Links

- MPEG website http://www.chiariglione.org/mpeg
- MPEG-7 Industry Forum website <u>http://www.mpegif.com</u>
- MPEG-7 Consortium website <u>http://mpeg7.nist.gov</u>
- MPEG-7 Overview (version 10)
 http://www.chiariglione.org/mpeg/standard
 s/mpeg-7/mpeg-7.htm#E9E3



Topic: Colour

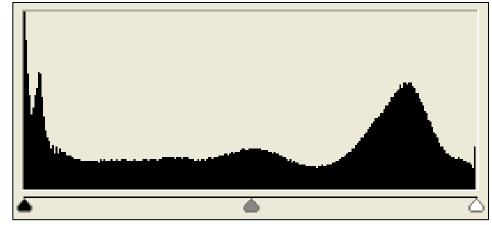
- Feature Vectors
- Colour
- Texture
- Shape

Gray-Level Histogram

- Intensity distribution (HSI).
- We can define the number of histogram bins.
- Histogram bins = Feature coefficients.

$$F = [f_0, ..., f_{255}]$$



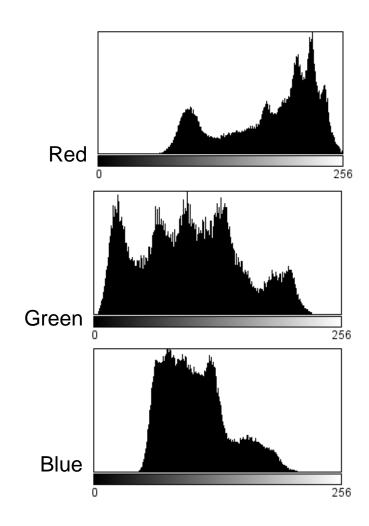


Colour Histogram

 We typically have three histograms

Ex: RGB Colour space

- Red Histogram
- Green Histogram
- Blue Histogram
- How do we build a feature vector?
 - Concatenate vectors.
 - Multi-dimensional quantization of colour space.



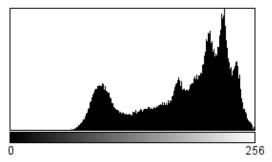


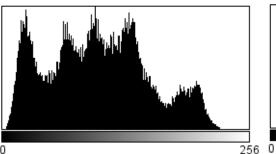
RGB Histogram

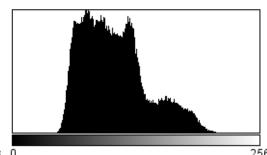
- Simply concatenate vectors.
- Not very smart. (why?)

$$F_R = [f_{R0},...,f_{R255}]$$
 $F_G = [f_{G0},...,f_{G255}]$
 $F_R = [f_{R0},...,f_{R255}]$

$$F_{RGB} = \left[F_R \mid F_G \mid F_B \right]$$

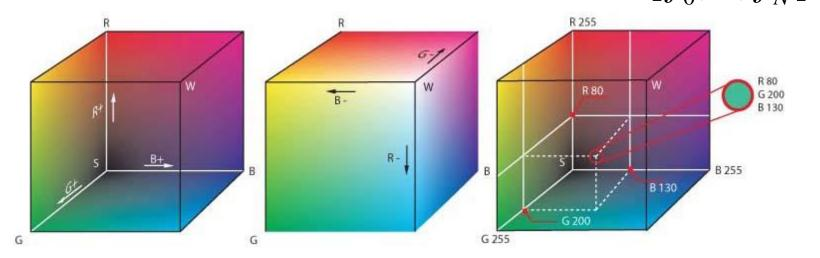






Combined Histogram

- Quantize multi-dimensional colour space.
- RGB
 - Each coefficient is a small 'cube' inside the RGB cube. $F = [f_0, ..., f_N]$

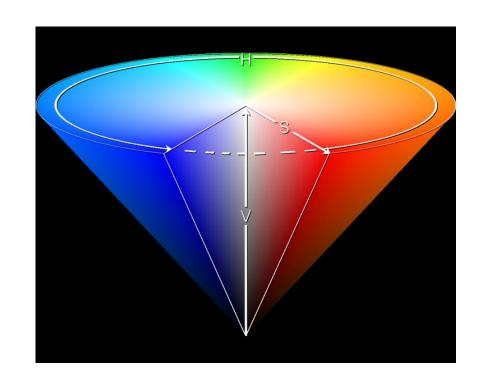


HSI Histogram

- Quantize HSI space.
 - Define number of bins
 N.
 - Feature vector

$$F_{HSI} = [f_0, ..., f_N]$$

 Typically better for object description



MPEG-7 Dominant Colour

- Clusters colors into a small number of representative colors (salient colors)
- $F = \{ \{c_i, p_i, v_i\}, s\}$
 - c_i: Representative colors
 - p_i: Their percentages in the region
 - v_i: Color variances
 - s : Spatial coherency

MPEG-7 Scalable Colour

- HSI Histogram
- Typical quantization: 256 bins.
 - 16 levels in H
 - 4 levels in S

$$F_{SC} = [f_0, ..., f_{255}]$$

- 4 levels in I
- Very popular for CBIR (Content-Based Image Retrieval).

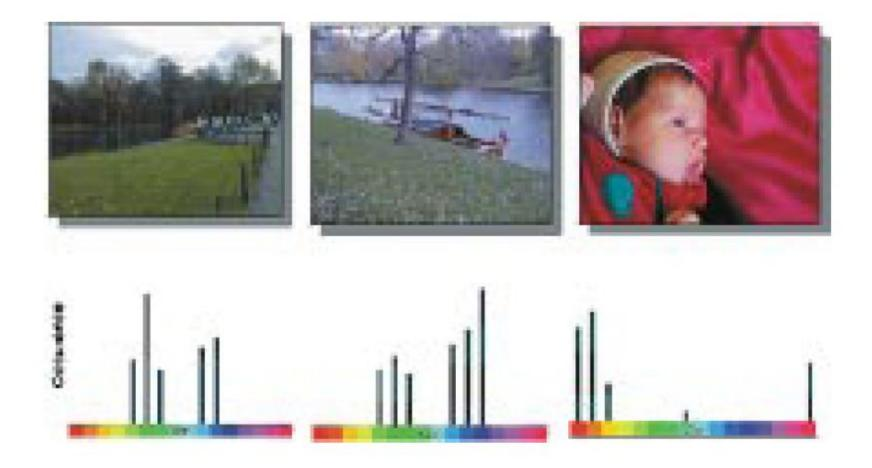
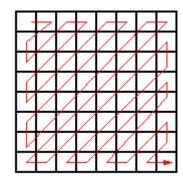


Fig. 2. Three color images and their MPEG-7 histogram color distribution, depicted using a simplified color histogram. Based on the color distribution, the two left images would be recognized as more similar compared to the one on the right.

MPEG-7 Colour Layout

- Clusters the image into 64 (8x8) blocks
- Derives the average color of each block (or using DCD)
- Applies (8x8)DCT and encoding

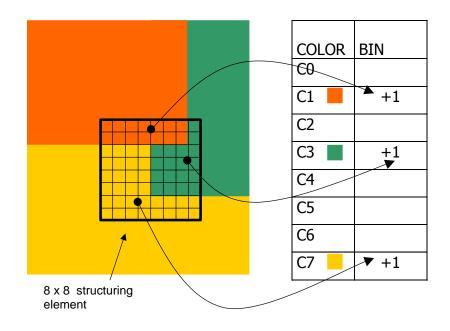


- Efficient for
 - Sketch-based image retrieval
 - Content Filtering using image indexing



MPEG-7 Colour Structure

- Scanns the image by an 8x8 struct, element
- Counts the number of blocks containing each color
- Generates a color histogram (HMMD/4CSQ operating points)



Topic: Texture

- Feature Vectors
- Colour
- Texture
- Shape


What is texture?

"Texture gives us information about the spatial arrangement of the colours or intensities in an image".





[L. Shapiro]





Two approaches to texture

Structural approach

- Texture is a set of primitive texels in some regular or repeated relationship.
- Good for regular, 'man-made' textures.

Statistical approach

- Texture is a quantitative measure of the arrangement of intensities in a region.
- More general and easier to compute.

Statistical approaches

- Grey level of central pixels
- Average of grey levels in window
- Median
- Standard deviation of grey levels
- Difference of maximum and minimum grey levels
- Difference between average grey level in small and large windows
- Sobel feature
- Kirsch feature
- Derivative in x window
- Derivative in y window
- Diagonal derivatives
- Combine features

How do I pick one??



MPEG-7 Homogenous Texture

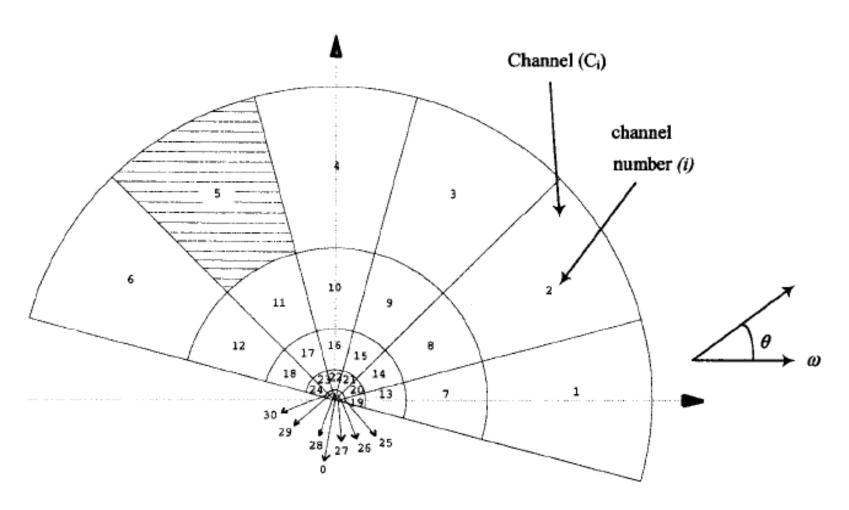
- Filters the image with a set of orientation and scale sensitive filters.
- Computes mean and standard deviation of response.
- 30 channels
 - 6 in angular direction, 5 in radial direction.

$$F_{HT} = [f_{DC}, f_{SC}, e_1, e_2, ..., e_{30}, d_1, d_2, ..., d_{30}]$$

fDC, fSC are the mean intensity and the standard deviation of image texture), where ex and dx are the logarithmically scaled texture energy and texture energy deviation coefficients.



HT Channels





MPEG-7 Local Edge Histogram

- Image divided into 4x4 sub-regions.
- Edge histogram computer for each subregion.
- Five bins:
 - Vertical, horizontal, 45 diagonal, 135 diagonal, and isotropic.
- 80 total bins.

$$F_{LEH} = [f_0, ..., f_{79}]$$

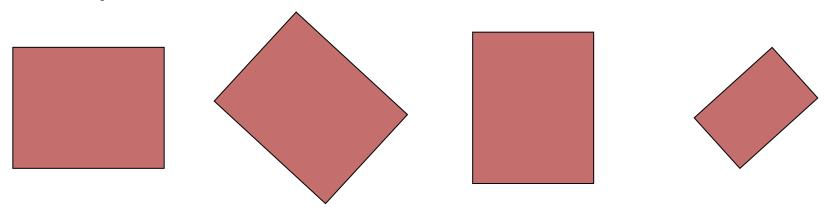
Topic: Shape

- Feature Vectors
- Colour
- Texture
- Shape

Definitions

Geometric definition

Two sets have the same shape if one can be transformed into another by a combination of translations, rotations and uniform scaling operations.



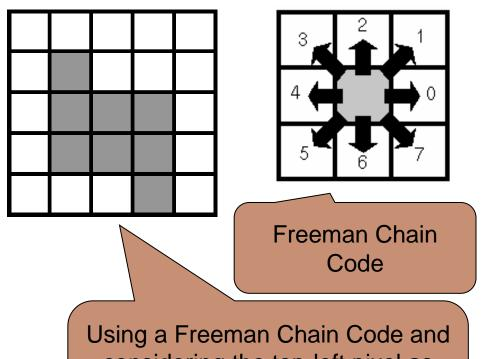


Shape and Segmentation

- Shape implies a segmentation step.
 - Segmentation has multiple solutions (middlelevel feature).
 - But the shape feature itself has a single solution!
- How do we describe shapes?
 - Chain-codes
 - Statistical descriptors.

Freeman Chain Code

- Chains represent the borders of objects.
- Coding with chain codes.
 - Relative.
 - Assume an initial starting point for each object.
- How do we build a feature vector?



considering the top-left pixel as the starting point:


70663422

MPEG-7 – Region-Based Shape

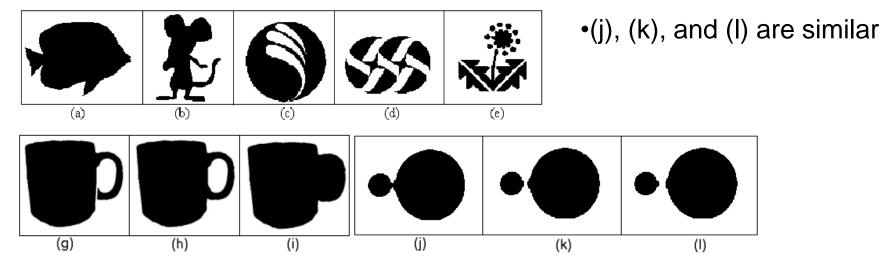
- Uses a set of separable ART (angular radial transformation) functions.
- Classifies shape along various angular and radial directions.
- Totals 35 coefficients.

$$F_{RBS} = [f_0, ..., f_{34}]$$

ART Basis Functions

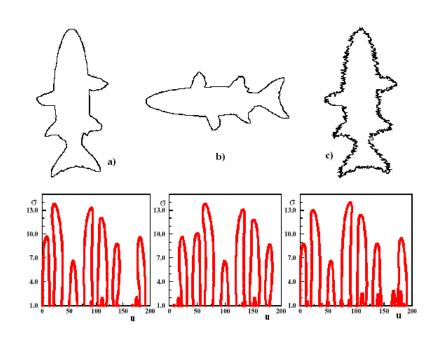


- •Applicable to figures (a) (e)
- •Distinguishes (i) from (g) and (h)



MPEG-7 – Contour-Based Descriptor

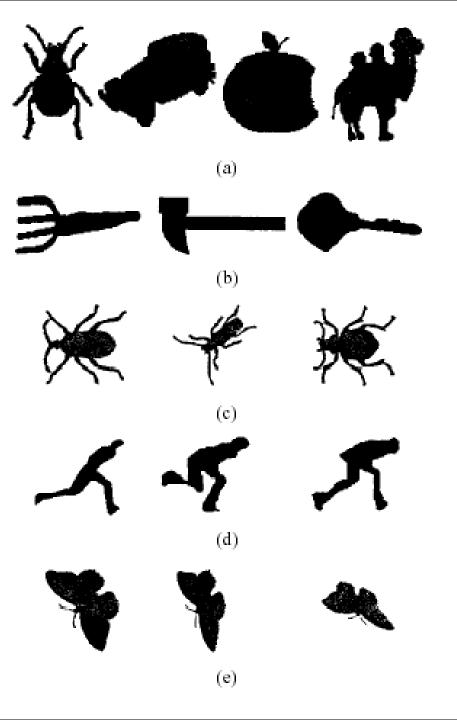
- Finds curvature zero crossing points of the shape's contour (key points)
- Reduces the number of key points step by step, by applying Gaussian smoothing
- The position of key points are expressed relative to the length of the contour curve



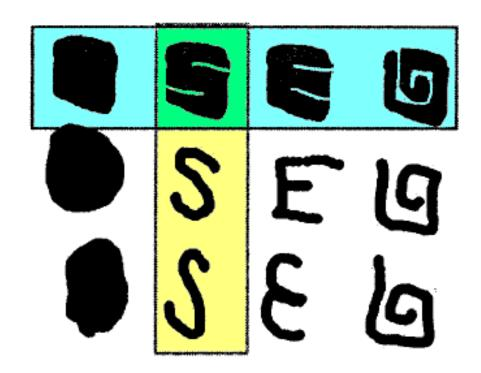
- Applicable to (a)
- Distinguishes differences in (b)
- •Find similarities in (c) (e)



- Captures the shape very well
- Robust to the noise, scale, and orientation
- It is fast and compact



Comparison



- Blue: Similar shapes by Region-Based
- Yellow: Similar shapes by Contour-Based



Resources

- L. Shapiro, Chapters 6 and 7
- T. Sikora, "MPEG-7 Visual Standard for Content Description—An Overview", http://ieeexplore.ieee.org/iel5/76/20050/00
 927422.pdf?arnumber=927422