## VC 15/16 – TP8 Segmentation

#### Mestrado em Ciência de Computadores Mestrado Integrado em Engenharia de Redes e Sistemas Informáticos

Miguel Tavares Coimbra



## Outline

- Thresholding
- Geometric structures
- Hough Transform

Acknowledgements: Most of this course is based on the excellent courses offered by Prof. Shree Nayar at Columbia University, USA and by Prof. Srinivasa Narasimhan at CMU, USA. Please acknowledge the original source when reusing these slides for academic purposes.




# **Topic: Thresholding**

- Thresholding
- Geometric structures
- Hough Transform



#### **Boundaries of Objects**




Marked by many users

http://www.eecs.berkeley.edu/Research/Projects/CS/vision/grouping/segbench/bench/html/images.html




## Boundaries of Objects from Edges



#### Brightness Gradient (Edge detection)

Missing edge continuity, many spurious edges

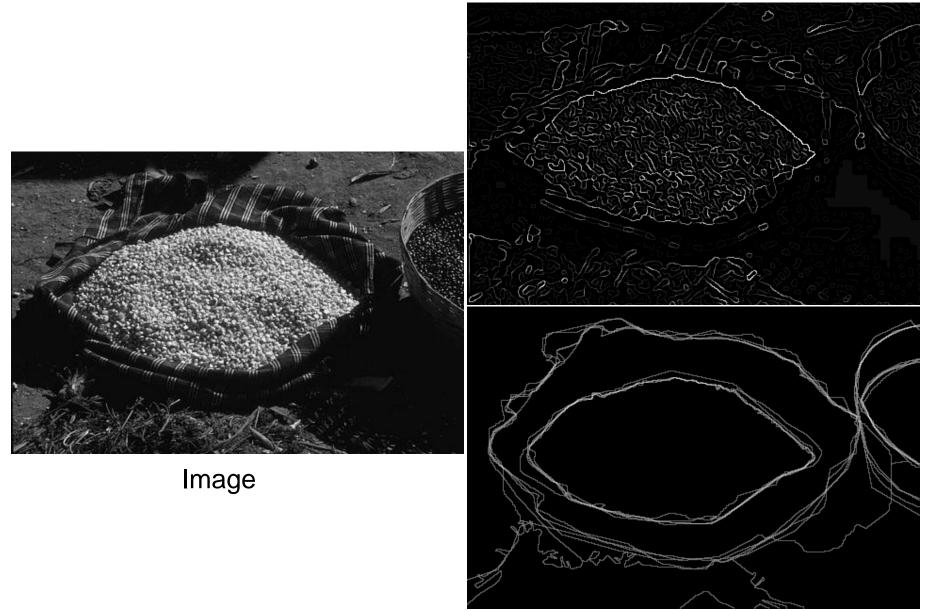
## Boundaries of Objects from Edges



#### Multi-scale Brightness Gradient

• But, low strength edges may be very important

#### Machine Edge Detection



Human Boundary Marking

#### **Boundaries in Medical Imaging**

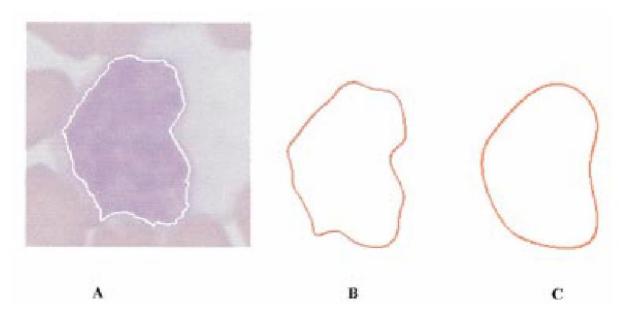


Fig. 2. Representation of a closed contour by elliptic Fourier descriptors. (a) Input. (b) Series truncated at 16 harmonics. (c) Series truncated to four harmonics.

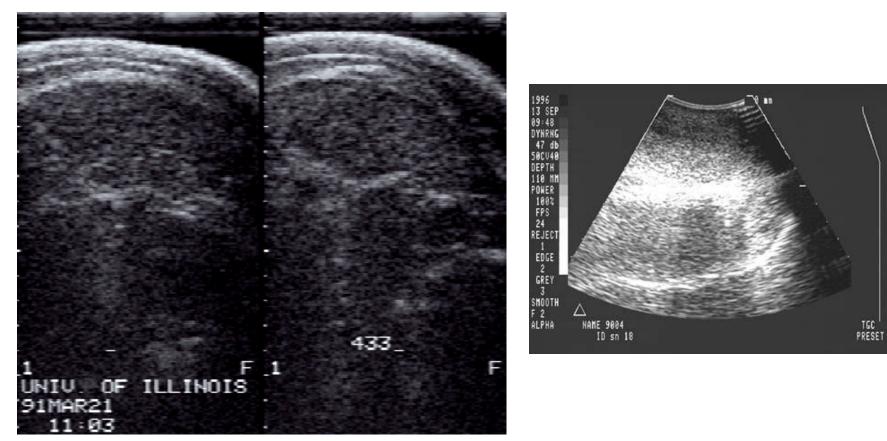
#### Detection of cancerous regions.



VC 15/16 - TP8 - Segmentation

[Foran, Comaniciu, Meer, Goodell, 00]

### Boundaries in Ultrasound Images



Hard to detect in the presence of large amount of speckle noise




#### Sometimes hard even for humans!

## What is 'Segmentation'?

- Separation of the image in different areas.
  - Objects.
  - Areas with similar visual or semantic characteristics.

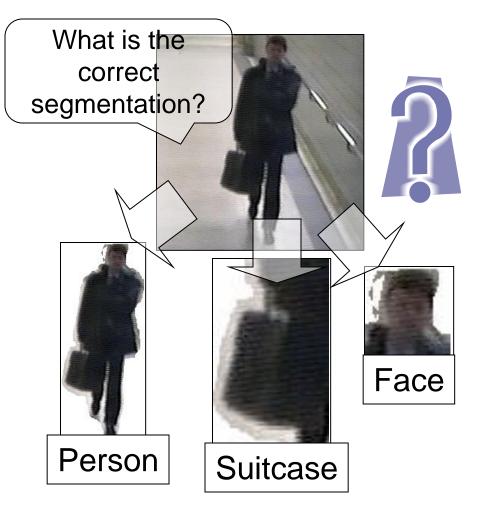
Not trivial! It is the holy grail of most computer vision problems!





# Subjectivity

- A 'correct' segmentation result is only valid for a specific context.
  - Subjectivity!
  - Hard to implement.
  - Hard to evaluate.








## Core Technique: Thresholding

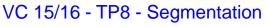
- Divide the image into two areas:
  - 1, if f(x,y) > K
  - 0, if f(x,y) <= K
- Not easy to find the ideal **k** magic number.
- Core segmentation technique
  - Simple
  - Reasonably effective

Adequate threshold










#### Finding the 'magic number'





#### Sonnet for Lena

O dear Lena, your beauty is so vast It is hard sometimes to describe it fast. I thought the entire world I would impress If only your portrait I could compress. Alas! First when I tried to use VQ I found that your cheeks belong to only you. Your silky hair contains a thousand lines Hard to match with sums of discrete cosines. And for your lips, sensual and tactual Thirteen Crays found not the proper fractal. And while these setbacks are all quite severe I might have fixed them with hacks here or there But when filters took sparkle from your eyes I said, 'Daum all this. I'll just digitize.'

Thomas Colthurst

#### Sounct for $\beta$

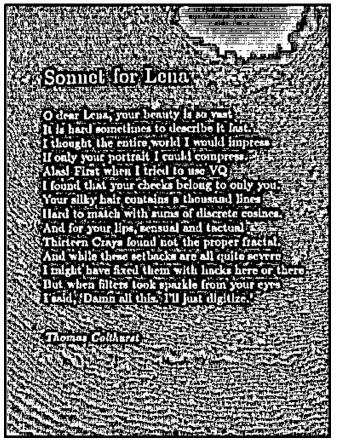
O dear k or It is hard some the set I thought the set to If only your port of 1 as had First when 1 most to max X12 had that your checks belong to one vive its hair contains a thousand lines its minis of discrete cosines is minist the proper fractal.

# Global thresholds are not always adequate...

#### http://www.cee.hw.ac.uk/hipr/html/adpthrsh.html

## Adaptive Thresholding

- Adapt the threshold value for each pixel.
- Use characteristics of nearby pixels.
- How?
  - Mean
  - Median
  - Mean + K



Mean of 7x7 neighborhood



#### Sonnet for Lena

O dear Lena, your beauty is so vast it is hard sometimes to describe it fast. I thought the entire world I would impress If only your portrait I could compress. Alas! First when I tried to use VQ I found that your checks belong to only you. Your silky hair contains a thousand lines Hard to match with sums of discrete cosines. And for your lips, sensual and tactual Thirteen Crays found not the proper fractal. And while these setbacks are all quite severe I might have fixed them with backs here or there But when filters took sparkle from your eyes I said, 'Dann all this. TB just digitize.'

Thomas Calthurst

#### Sonnet for Lena

O dear Lens, your beauty is so vart. It is hard sometimes to describe it fast. I thought the entire world I would impress if only your portrait I could compress. Alas! First when I tried to use VQ I found that your cheeks belong to only you. Your silky hair contains a thousand lines Hard to match with sums of discrete cosines. And for your lips, sensual and tactual Thirteen Crays found not the proper fractal. And while these setbacks are all quite severe I might have fixed them with backs here or there But when filters took sparkle from your eyes I said. 'Dann all this. I'll just digitize.'

Thomas Callburst

#### 7x7 window; K = 7

75x75 window; K = 10

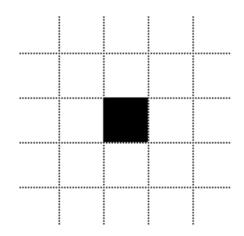
### **Topic: Geometric structures**

- Thresholding
- Geometric structures
- Hough Transform

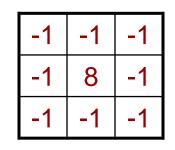


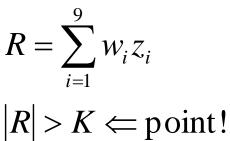
## Points

- What is a point?
  - Pixel with a significant illumination difference to its neighbors.
  - Group of pixels?



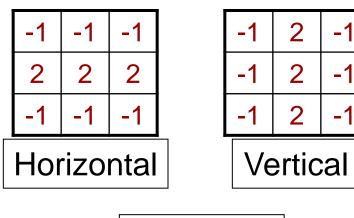
- Spatial Mask!
- Need to define a threshold K.





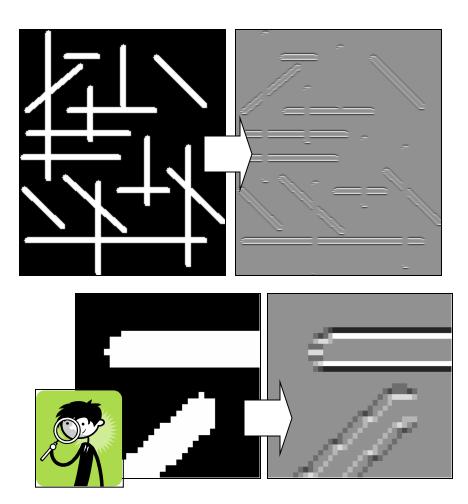
#### Lines

- Spatial filter
  - One per line direction
  - Sensitive to line width



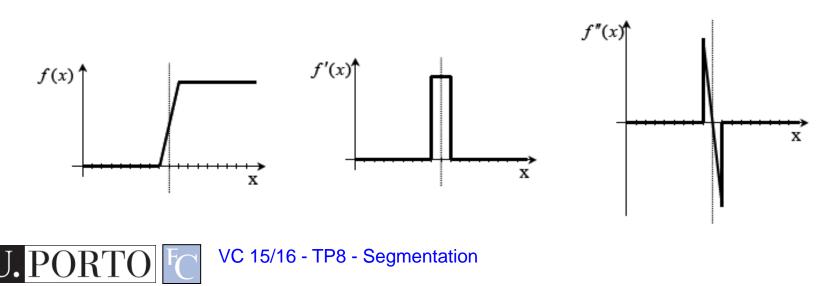
Diagonal?





## Edges

- Edge:
  - Spatial discontinuity of pixel amplitude.
  - High spatial gradient
    - First derivative (peak)
    - Second derivative (zero crossing)



#### Popular operators

- Edge detection
  - Great utility for  $G_x \rightarrow \begin{vmatrix} -1 & 0 & 1 \\ -2 & 0 & 2 \\ -1 & 0 & 1 \end{vmatrix}$ several problems.
  - Well studied problem.
- A variety of solutions exists.

 $G_x \rightarrow \begin{vmatrix} 1 & 0 \\ 0 & -1 \end{vmatrix}$ 

 $G_y \rightarrow \begin{vmatrix} -1 & -2 & 1 \\ 0 & 0 & 0 \\ 1 & 2 & 1 \end{vmatrix}$ 


a) Sobel edge detector



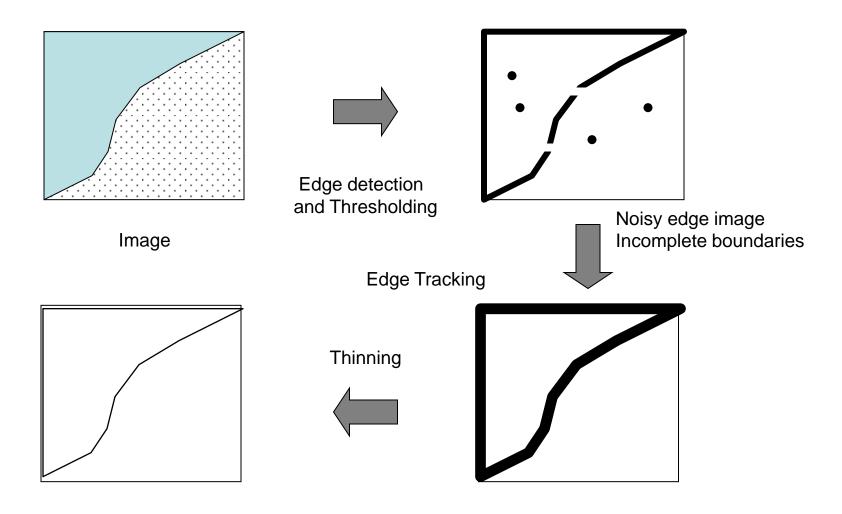
b) Prewitt edge detector

$$G_{y} \rightarrow \begin{bmatrix} 0 & 1 \\ -1 & 0 \end{bmatrix}$$

c) Roberts edge detector



#### **Processing Edge Images**





# Edge Tracking Methods

#### Adjusting a priori Boundaries

Given: Approximate Location of Boundary Task: Find Accurate Location of Boundary

Fig. 4.2 Search orientations from an approximate boundary location.

- Search for STRONG EDGES along normals to approximate boundary.
- Fit curve (eg., polynomials) to strong edges.

# Edge Tracking Methods

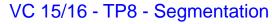
BREAK

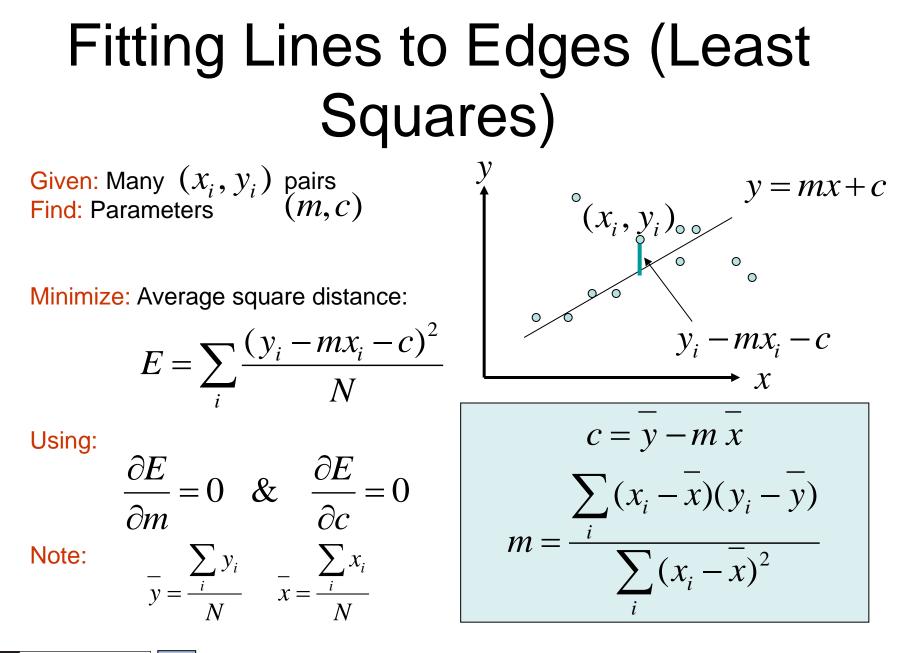
POINT

#### Divide and Conquer

Given: Boundary lies between points A and B Task: Find Boundary

- Connect A and B with Line
- Find strongest edge along line bisector
- Use edge point as break point
- Repeat





# **Topic: Hough Transform**

- Thresholding
- Geometric structures
- Hough Transform



# Hough Transform

- Elegant method for direct object recognition
- Edges need not be connected
- Complete object need not be visible
- Key Idea: Edges VOTE for the possible model



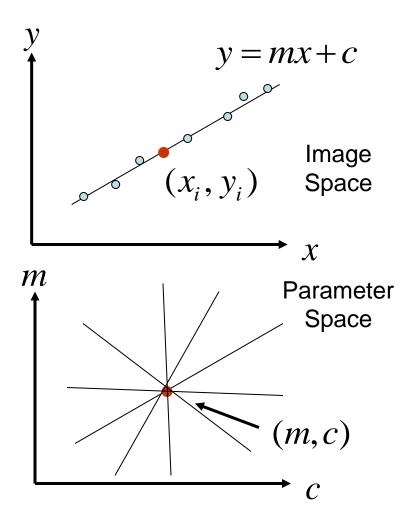
#### **Image and Parameter Spaces**

Equation of Line: y = mx + cFind: (m, c)

Consider point:  $(x_i, y_i)$ 

$$y_i = mx_i + c$$
 or  $c = -x_im + y_i$ 

Parameter space also called Hough Space



#### Line Detection by Hough Transform

#### Algorithm:

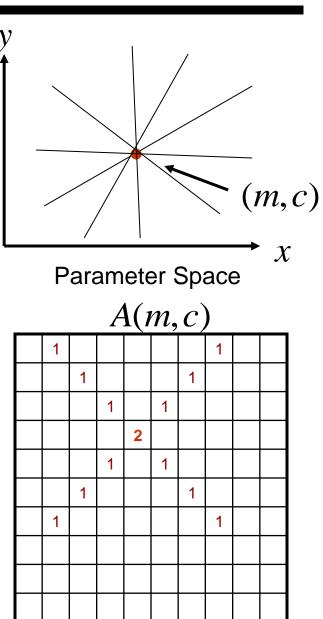
- Quantize Parameter Space (m, c)
- Create Accumulator Array A(m,c)
- Set  $A(m,c) = 0 \quad \forall m,c$
- For each image edge  $(x_i, y_i)$  increment:

A(m,c) = A(m,c) + 1

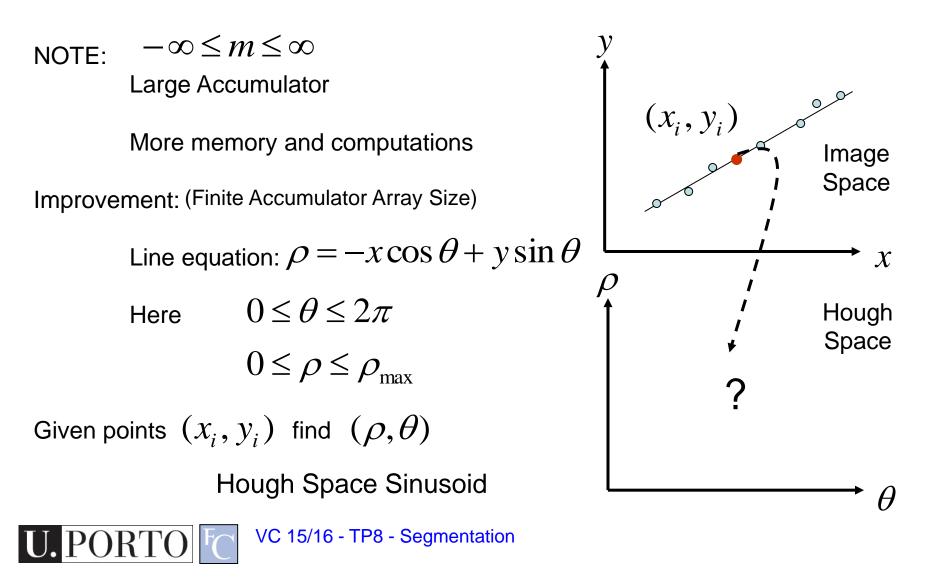
• If (m, c) lies on the line:

$$c = -x_i m + y_i$$

• Find local maxima in A(m,c)



#### **Better Parameterization**



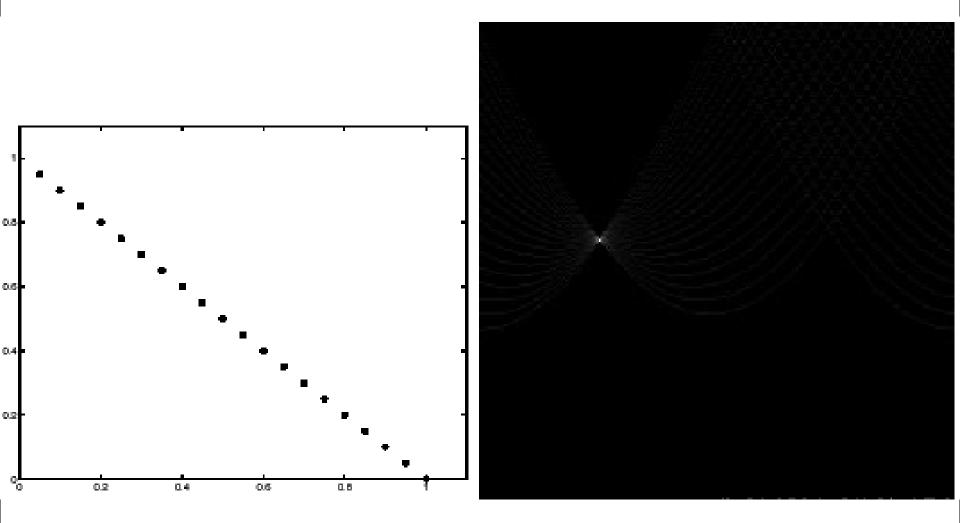
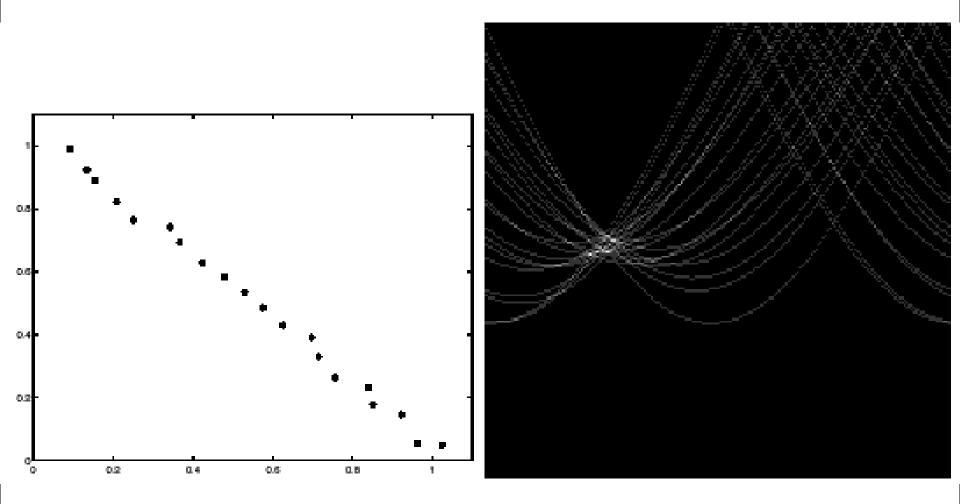
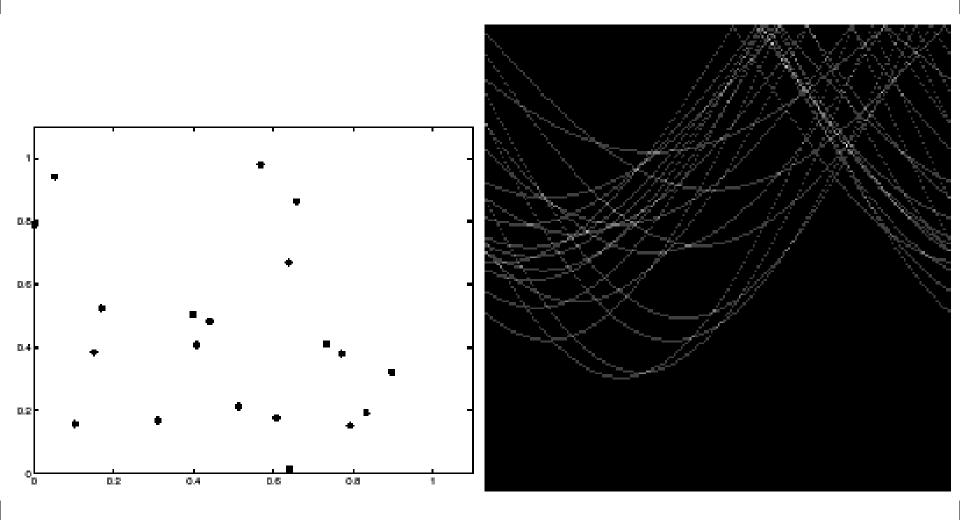


Image space

Votes

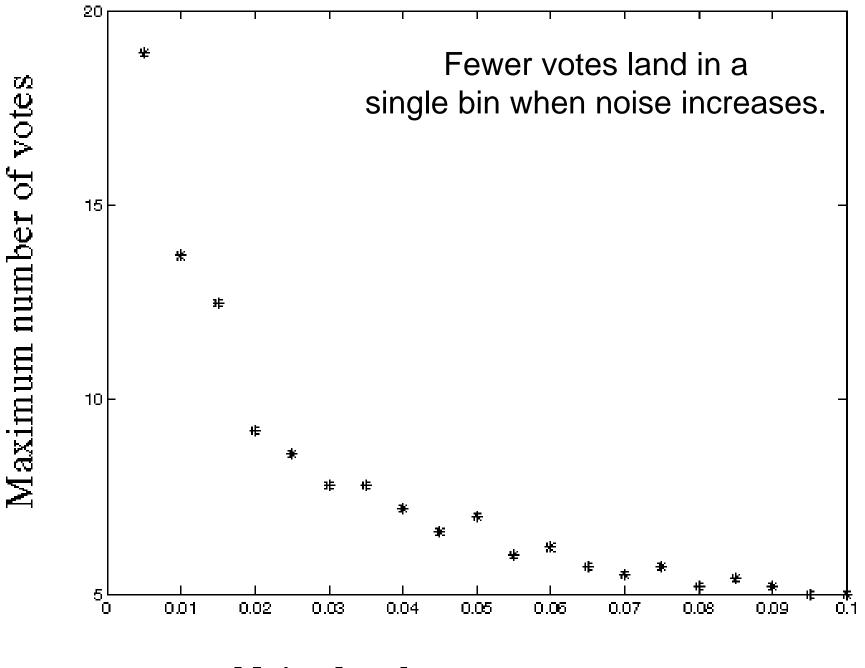
Horizontal axis is  $\theta$ , vertical is rho.



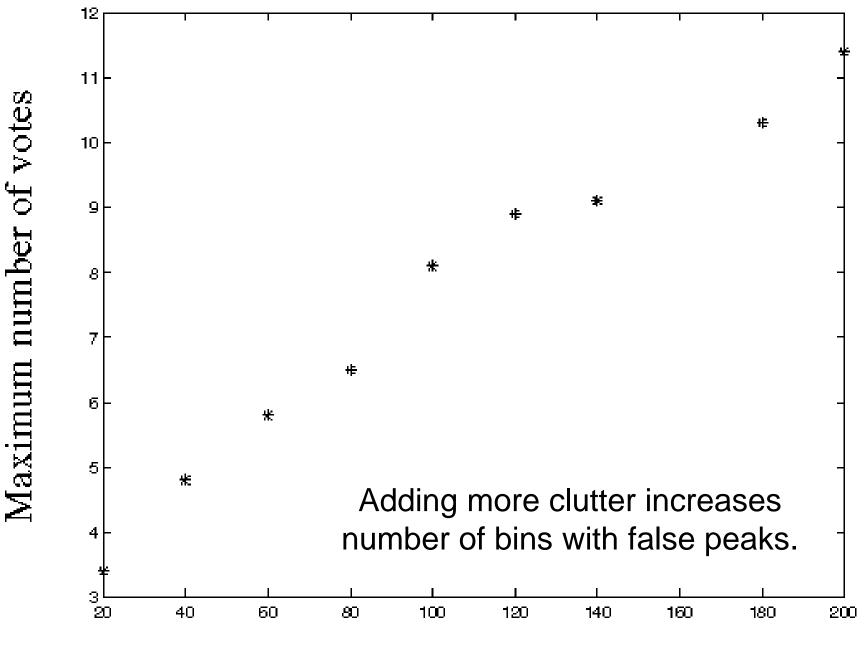


#### Mechanics of the Hough Transform

- Difficulties
  - how big should the cells be? (too big, and we merge quite different lines; too small, and noise causes lines to be missed)
- How many lines?
  - Count the peaks in the Hough array
  - Treat adjacent peaks as a single peak
- Which points belong to each line?
  - Search for points close to the line
  - Solve again for line and iterate



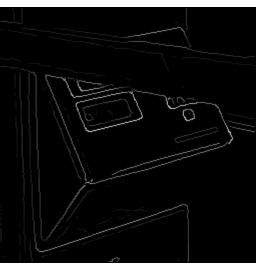
Noise level




Number of noise points

#### **Real World Example**








Original

Edge Detection

Found Lines




**Parameter Space** 

#### Other shapes

#### Original

# Edges when using circle model



#### Resources

- Gonzalez & Woods Chapter 7
- N. Otsu, "A threshold selection method from gray-level histograms," IEEE Trans. Sys., Man., Cyber., vol. 9, pp. 62–66, 1979.

