

TP13 - Indexing local features

Computer Vision, FCUP, 2018/19

Miguel Coimbra

Slides by Prof. Kristen Grauman

Index

"Along I-75," From Detroit to Florida; Inside back cover "Drive I-95," From Boston to Florida; Inside back cover 1929 Spanish Trail Floadway; 101-102

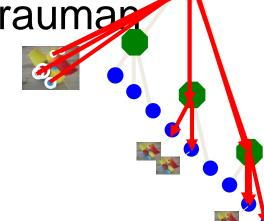
101-102,104
511 Traffic Information; 83
A1A (Barrier Ist) - I-95 Access; 86
AAA (and CAA); 83
AAA National Office; 88
Abbreviations,

Colored 25 mile Maps; cover Exit Services; 196 Travelogue; 85

Africa; 177
Agricultural Inspection Stns; 126
Ah-Tah-Thi-Ki Museum; 160
Air Conditioning, First: 112

Butterfly Center, McGuire; 134 CAA (see AAA) CCC, The: 111,113,115,135,142 Ca d'Zan: 147 Caloosahatchee River; 152 Name; 150 Canaveral Natni Seashore; 173 Cannon Creek Airpark; 130 Canopy Road; 106,169 Cape Canaveral; 174 Castillo San Marcos; 169 Cave Divino: 131 Cavo Costa, Name: 150 Celebration; 93 Charlotte County; 149 Charlotte Harbor; 150 Chautauqua; 116

Chipley: 114




Matching local features





Matching local features



To generate **candidate matches**, find patches that have the most similar appearance (e.g., lowest SSD)

Simplest approach: compare them all, take the closest (or closest k, or within a thresholded distance)

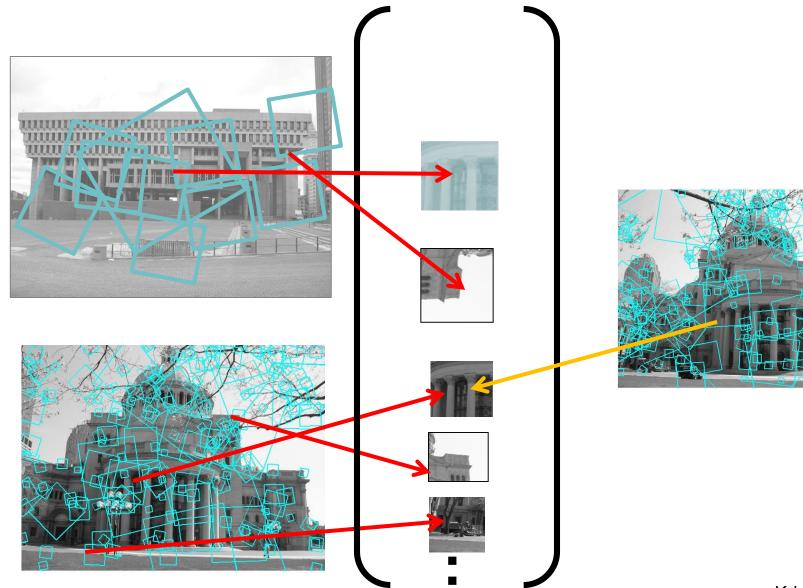
Matching local features



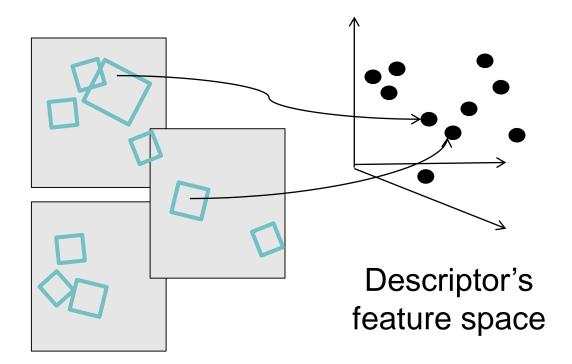


Image 1 Image 2

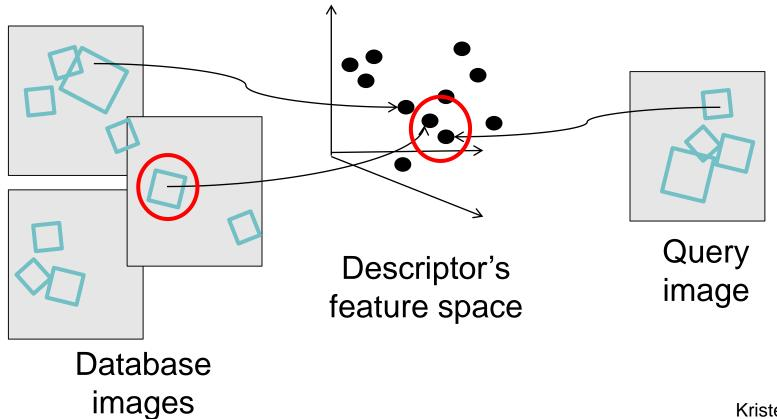
In stereo case, may constrain by proximity if we make assumptions on max disparities.



 Each patch / region has a descriptor, which is a point in some high-dimensional feature space (e.g., SIFT)



 When we see close points in feature space, we have similar descriptors, which indicates similar local content.



 With potentially thousands of features per image, and hundreds to millions of images to search, how to efficiently find those that are relevant to a new image?

Indexing local features: inverted file index

Driving Lanes; 85

Duval County: 163

Eau Gallie; 175

Index

"Along I-75," From Detroit to

Florida: inside back cover "Drive I-95," From Boston to Florida: inside back cover 1929 Spanish Trail Roadway; 101-102,104 511 Traffic Information; 83 A1A (Barrier Isi) - I-95 Access; 86 AAA (and CAA); 83 AAA National Office: 88 Abbreviations, Colored 25 mile Maps; cover Exit Services; 196 Travelogue; 85 Africa: 177 Agricultural Inspection Stns; 126 Ah-Tah-Thi-Ki Museum; 160 Air Conditioning, First; 112 Alabama: 124 Alachua: 132 County; 131 Alafia River: 143 Alapaha, Name; 126 Alfred B Maclay Gardens; 106 Alligator Alley; 154-155 Alligator Farm, St Augustine; 169 Alligator Hole (definition); 157 Alligator, Buddy; 155 Alligators; 100,135,138,147,156 Anastasia Island; 170 Anhaica: 108-109,146 Apalachicola River; 112 Appleton Mus of Art; 136 Aquifer: 102 Arabian Nights; 94 Art Museum, Ringling; 147 Aruba Beach Cafe: 183 Aucilla River Project; 106 Babcock-Web WMA: 151 Bahia Mar Marina: 184 Baker County; 99 Barefoot Mailmen: 182 Barge Canal; 137 Bee Line Expy; 80 Belz Outlet Mall; 89 Bernard Castro; 136 Big "I"; 165 Big Cypress; 155,158 Big Foot Monster; 105 Billie Swamp Safari; 160 Blackwater River SP; 117 Blue Angels

Butterfly Center, McGuire; 134 CAA (see AAA) CCC, The: 111,113,115,135,142 Ca d'Zan: 147 Caloosahatchee River; 152 Name: 150 Canaveral Natni Seashore: 173 Cannon Creek Airpark; 130 Canopy Road; 106,169 Cape Canaveral; 174 Castillo San Marcos; 169 Cave Diving; 131 Cayo Costa, Name; 150 Celebration: 93 Charlotte County: 149 Charlotte Harbor; 150 Chautaugua: 116 Chipley: 114 Name: 115 Choctawatchee, Name; 115 Circus Museum, Ringling; 147 Citrus: 88.97,130,136,140,180 CityPlace, W Palm Beach: 180 City Maps, Ft Lauderdale Expwys; 194-195 Jacksonville; 163 Kissimmee Expwys: 192-193 Miami Expressways; 194-195 Orlando Expressways; 192-193 Pensacola: 26 Tallahassee; 191 Tampa-St. Petersburg: 63 St. Augsutine; 191 Civil War: 100.108,127,138,141 Clearwater Marine Aguarium; 187 Collier County: 154 Collier, Barron: 152 Colonial Spanish Quarters; 168 Columbia County; 101,128 Coquina Building Material; 165 Corkscrew Swamp, Name; 154 Cowboys; 95 Crab Trap II; 144 Cracker, Florida; 88,95,132 Crosstown Expy: 11,35,98,143 Cuban Bread: 184 Dade Battlefield; 140 Dade, Maj. Francis; 139-140,161 Dania Beach Hurricane: 184 Daniel Boone, Florida Walk: 117 Daytona Beach; 172-173 De Land: 87

Edison, Thomas; 152 Eglin AFB; 116-118 Eight Reale: 176 Ellenton; 144-145 Emanuel Point Wreck; 120 Emergency Caliboxes; 83 Epiphytes; 142,148,157,159 Escambia Bay: 119 Bridge (I-10); 119 County; 120 Estero: 153 Everglade, 90, 95, 139-140, 154-160 Draining of: 156,181 Wildlife MA; 160 Wonder Gardens: 154 Falling Waters SP: 115 Fantasy of Flight: 95 Fayer Dykes SP; 171 Fires, Forest; 166 Fires, Prescribed: 148 Fisherman's Village; 151 Flagler County; 171 Flagler, Henry; 97,165,167,171 Florida Aguarium: 186 Florida. 12,000 years ago; 187 Cavern SP: 114 Map of all Expressways; 2-3 Mus of Natural History; 134 National Cemetery ; 141 Part of Africa: 177 Platform; 187 Sheriff's Boys Camp; 126 Sports Hall of Fame: 130 Sun 'n Fun Museum: 97 Supreme Court; 107 Florida's Tumpike (FTP), 178,189 25 mile Strip Maps: 66 Administration; 189 Coin System; 190 Exit Services; 189 HEFT; 76,161,190 History: 189 Names; 189 Service Plazas; 190 Sour SR91: 76 Ticket System; 190 Toli Plazas; 190 Ford, Henry; 152

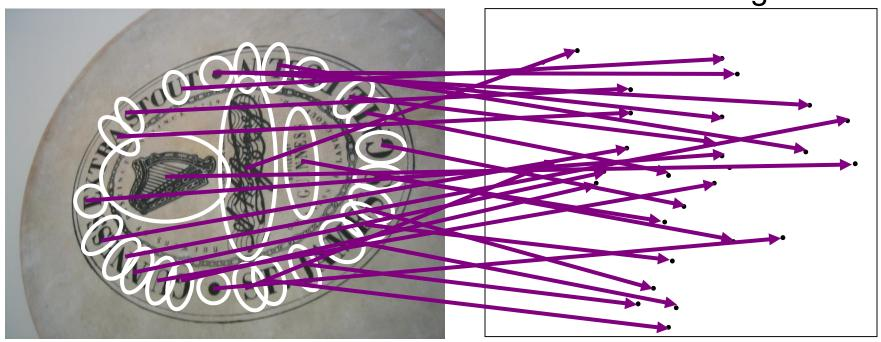
- For text
 documents, an
 efficient way to find
 all pages on which
 a word occurs is to
 use an index...
- We want to find all images in which a feature occurs.
- To use this idea, we'll need to map our features to "visual words".

Kristen Grauman

Text retrieval vs. image search

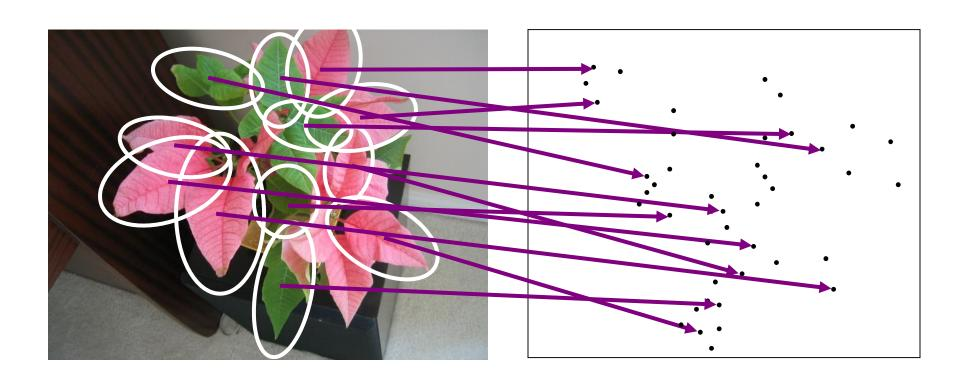
What makes the problems similar, different?


Extract some local features from a number of images ...





e.g., SIFT descriptor space: each point is 128-dimensional

Slide credit: D. Nister, CVPR 2006

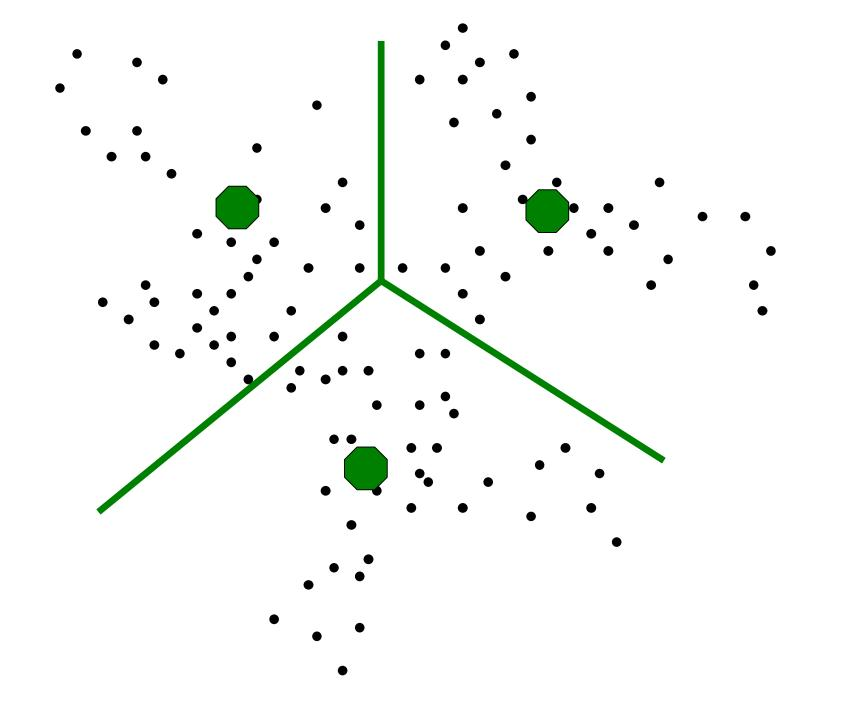






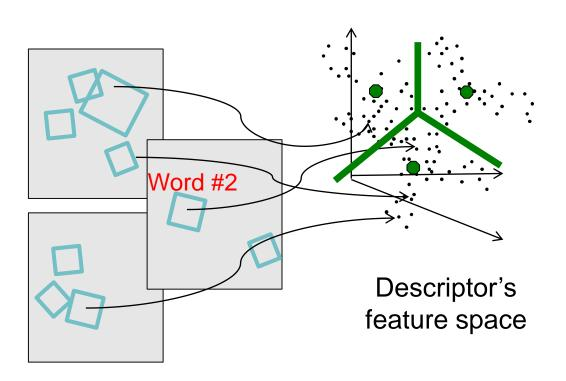


Each point is a local descriptor, e.g. SIFT vector.



Visual words

 Map high-dimensional descriptors to tokens/words by quantizing the feature space

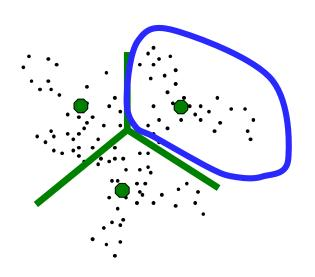


- Quantize via clustering, let cluster centers be the prototype "words"
- Determine which word to assign to each new image region by finding the closest cluster center.

Kristen Grauman

Visual words

 Example: each group of patches belongs to the same visual word








Figure from Sivic & Zisserman, ICCV 2003


Visual words and textons

- First explored for texture and material representations
- Texton = cluster center of filter responses over collection of images
- Describe textures and materials based on distribution of prototypical texture elements.

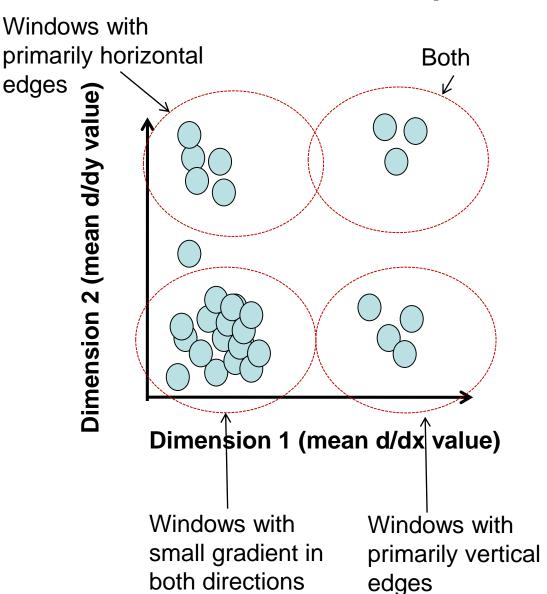
Leung & Malik 1999; Varma & Zisserman, 2002







Recall: Texture representation example



	mean d/dx value	mean d/dy value
Win. #1	4	10
Win.#2 :	18	7
Win.#9	20	20


statistics to summarize patterns in small windows

Visual vocabulary formation

Issues:

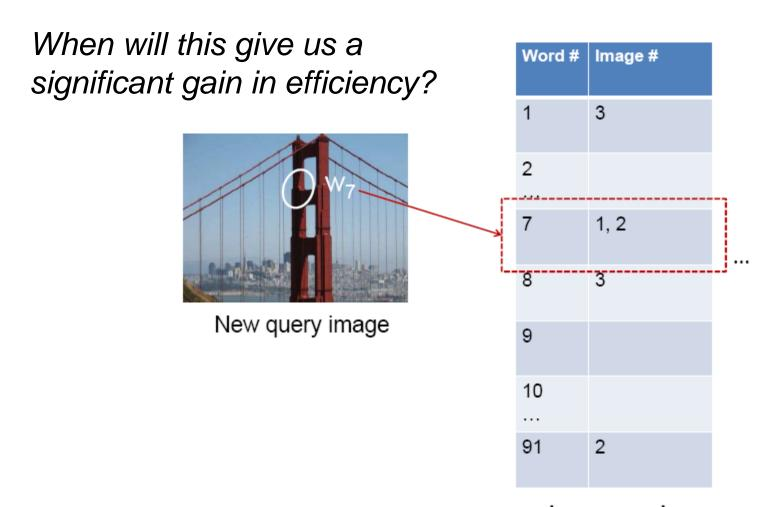
- Sampling strategy: where to extract features?
- Clustering / quantization algorithm
- Unsupervised vs. supervised
- What corpus provides features (universal vocabulary?)
- Vocabulary size, number of words

Inverted file index



 Database images are loaded into the index mapping words to image numbers

Inverted file index

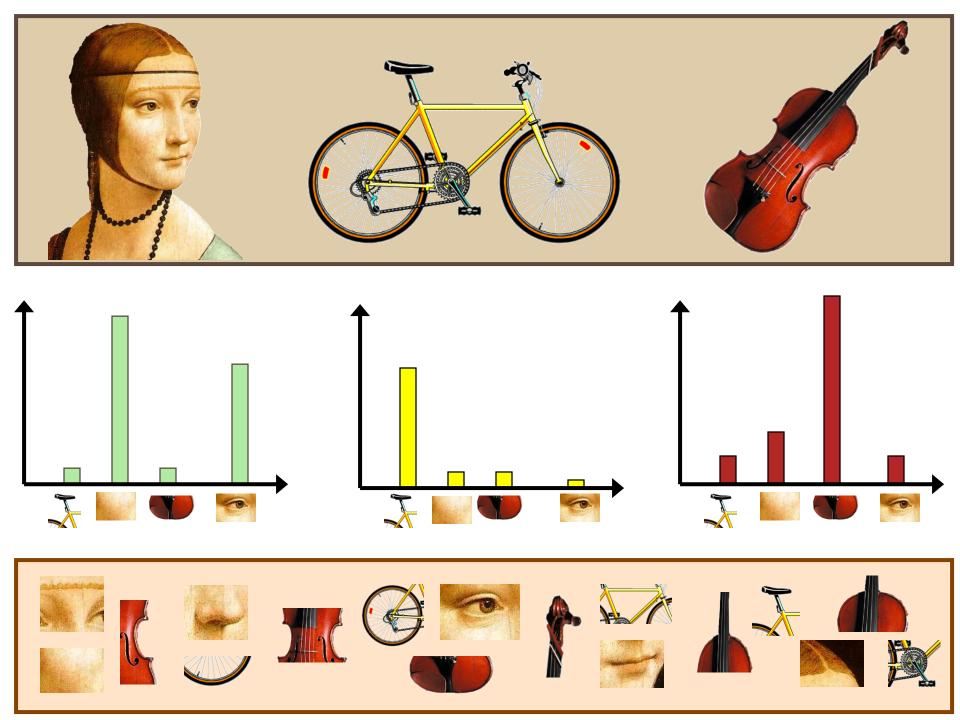


 New query image is mapped to indices of database images that share a word. If a local image region is a visual word, how can we summarize an image (the document)?

Analogy to documents

Of all the sensory impressions proceeding to the brain, the visual experiences are the dominant ones. Our perception of the world around us is based essentially on the messages that r our eyes. For a long tig retinal sensory, brain, image way centers i visual, perception, movie s etinal, cerebral cortex, image discove eye, cell, optical know th nerve, image perceptid **Hubel, Wiesel** more com following the to the various co ortex. Hubel and Wiesel ha demonstrate that the message about image falling on the retina undergoe wise analysis in a system of nerve cells stored in columns. In this system each d has its specific function and is responsible a specific detail in the pattern of the retinal image.

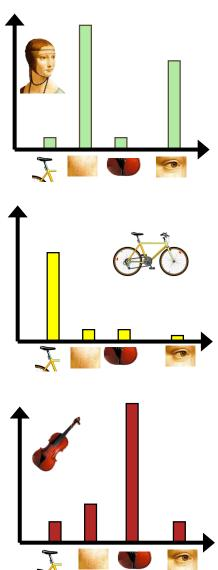
China is forecasting a trade surplus of \$90bn (£51bn) to \$100bn this year, a threefold increase on 2004's \$32bn. The Commerce Ministry said the surplus would be created by a predicted 30% compared w China, trade, \$660bn. T annoy the surplus, commerce, China's exports, imports, US, deliber agrees yuan, bank, domestic yuan is foreign, increase, governo trade, value also need demand so country. China yuan against the dunpermitted it to trade within a narrow the US wants the yuan to be allowed freely. However, Beijing has made it ch it will take its time and tread carefully be allowing the yuan to rise further in value.



Bags of visual words

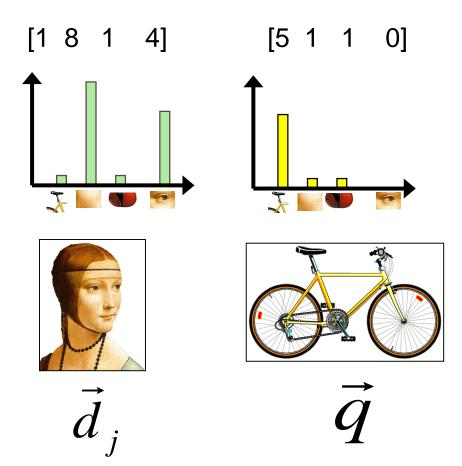
- Summarize entire image based on its distribution (histogram) of word occurrences.
- Analogous to bag of words representation commonly used for documents.





Comparing bags of words

 Rank frames by normalized scalar product between their (possibly weighted) occurrence counts---nearest neighbor search for similar images.



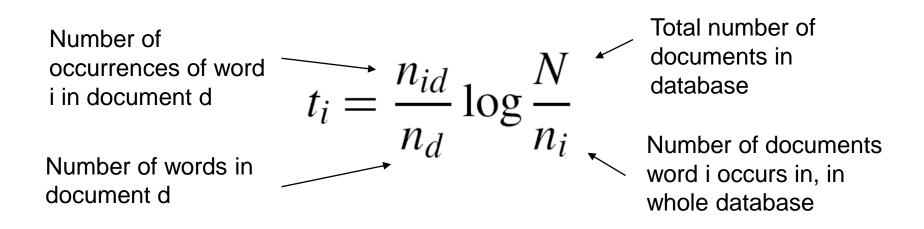
$$sim(d_j, q) = \frac{\langle d_j, q \rangle}{\|d_j\| \|q\|}$$

$$= \frac{\sum_{i=1}^{V} d_j(i) * q(i)}{\sqrt{\sum_{i=1}^{V} d_j(i)^2} * \sqrt{\sum_{i=1}^{V} q(i)^2}}$$

for vocabulary of V words

tf-idf weighting

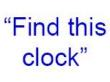
- Term frequency inverse document frequency
- Describe frame by frequency of each word within it, downweight words that appear often in the database
- (Standard weighting for text retrieval)



Bags of words for content-based image retrieval

Visually defined query

"Groundhog Day" [Rammis, 1993]





"Find this place"





Example



retrieved shots





Start frame 52907

Key frame 53026

End frame 53028







Start frame 54342

Key frame 54376

End frame 54644







Start frame 51770

Key frame 52251

End frame 52348







Start frame 54079

Key frame 54201

End frame 54201







Start frame 38909

Key frame 39126

End frame 39300







Start frame 40760

Key frame 40826

End frame 41049







Start frame 39301

Key frame 39676

End frame 39730

Slide from Andrew Zisserman Sivic & Zisserman, ICCV 2003

Video Google System

- 1. Collect all words within query region
- 2. Inverted file index to find relevant frames
- 3. Compare word counts
- 4. Spatial verification

Sivic & Zisserman, ICCV 2003

Demo online at:
 http://www.robots.ox.ac.uk/~vgg/r
 esearch/vgoogle/index.html



Query region













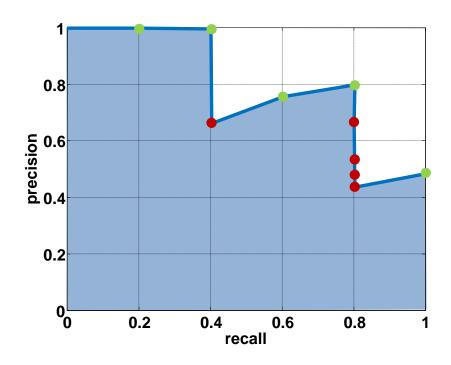
Scoring retrieval quality



Query

Database size: 10 images Relevant (total): 5 images

precision = #relevant / #returned recall = #relevant / #total relevant



Results (ordered):



















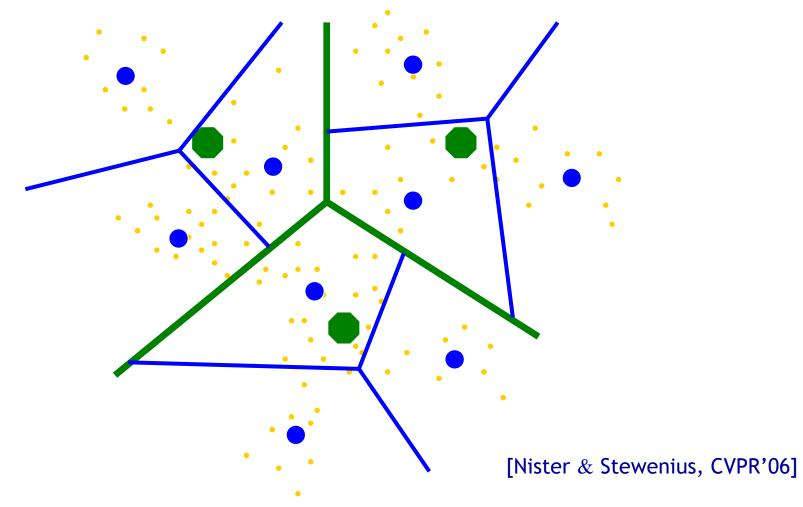




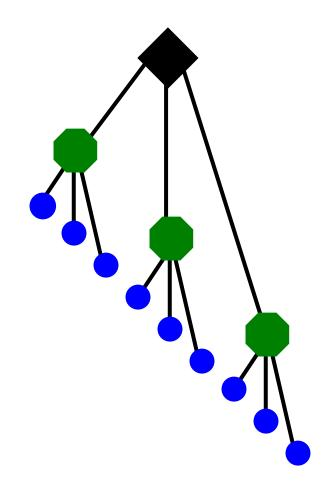
Slide credit: Ondrej Chum

Vocabulary Trees: hierarchical clustering for large vocabularies

Tree construction:



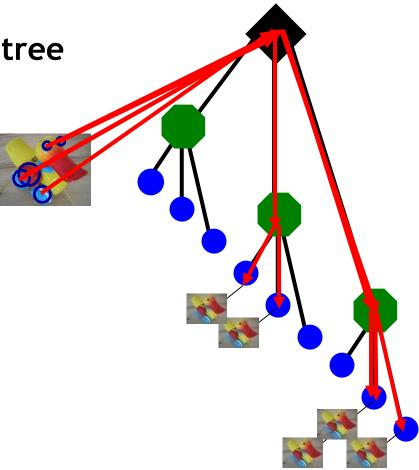
• Training: Filling the tree



[Nister & Stewenius, CVPR'06]

K. Grauman, B. Leibe

• Training: Filling the tree

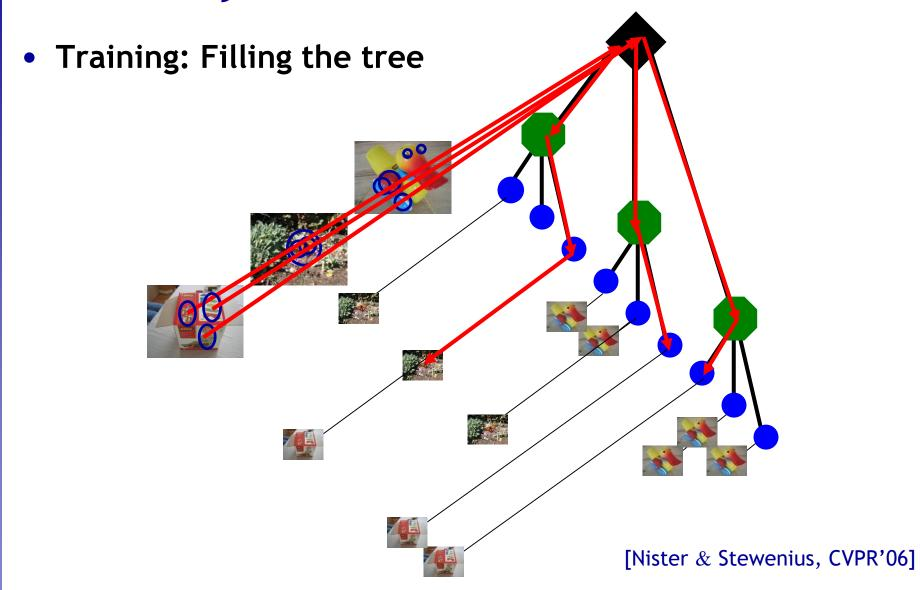


[Nister & Stewenius, CVPR'06]

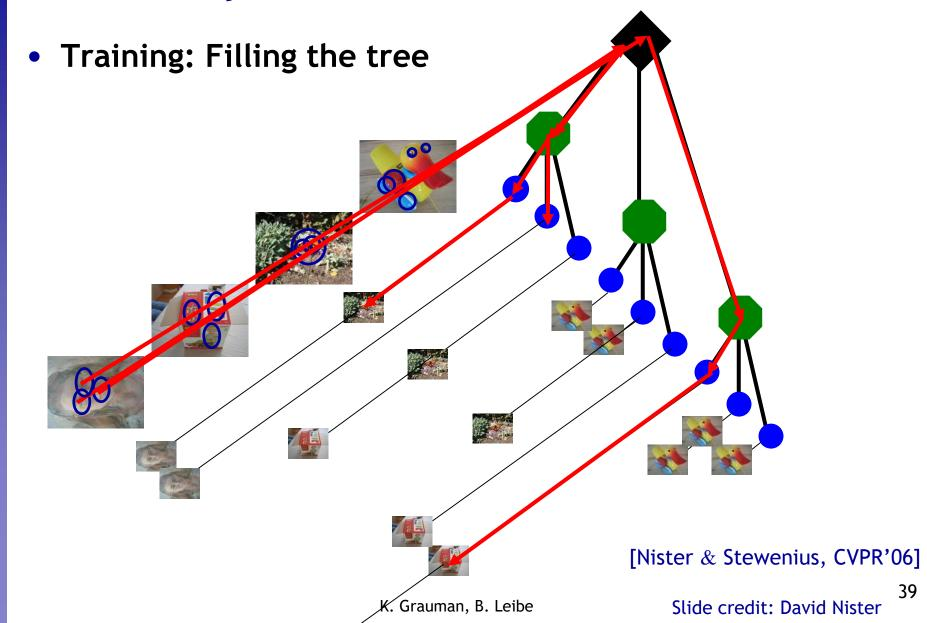
K. Grauman, B. Leibe

• Training: Filling the tree

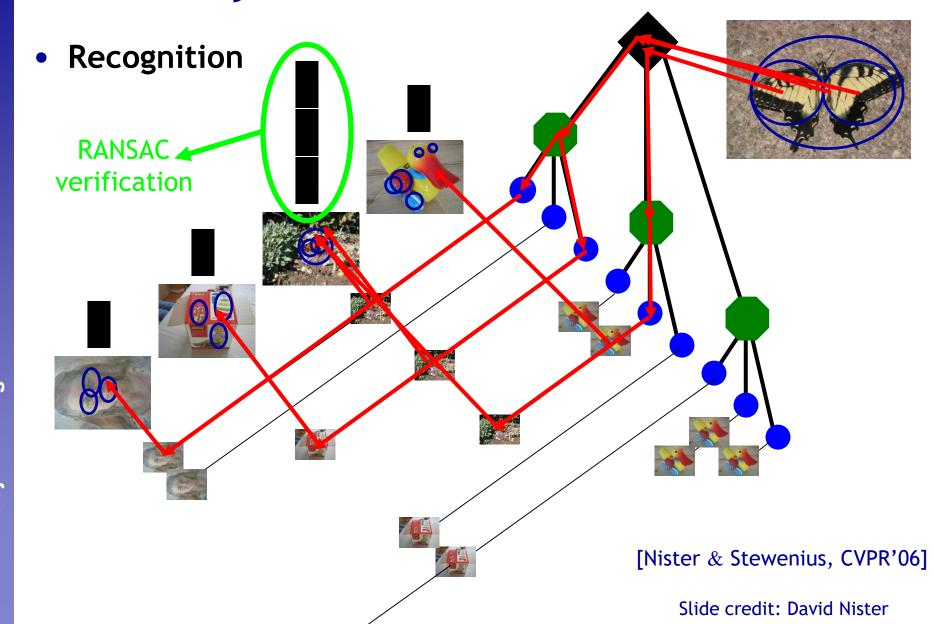
[Nister & Stewenius, CVPR'06]



K. Grauman, B. Leibe



What is the computational advantage of the hierarchical representation bag of words, vs. a flat vocabulary?



Bags of words: pros and cons

- + flexible to geometry / deformations / viewpoint
- + compact summary of image content
- + provides vector representation for sets
- + very good results in practice

- basic model ignores geometry must verify afterwards, or encode via features
- background and foreground mixed when bag covers whole image
- optimal vocabulary formation remains unclear

Summary

- Matching local invariant features: useful not only to provide matches for multi-view geometry, but also to find objects and scenes.
- Bag of words representation: quantize feature space to make discrete set of visual words
 - Summarize image by distribution of words
 - Index individual words
- Inverted index: pre-compute index to enable faster search at query time