FAdo and GUItar: tools for automata manipulation and visualization*

André Almeida Marco Almeida^{**} José Alves Nelma Moreira Rogério Reis {bernarduh,sobuy,mfa,nam,rvr}@ncc.up.pt

DCC-FC & LIACC, Universidade do Porto R. do Campo Alegre 1021/1055, 4169-007 Porto, Portugal

Abstract. FAdo is an ongoing project which aims to provide a set of tools for symbolic manipulation of formal languages. To allow highlevel programming with complex data structures, easy prototyping of algorithms, and portability (to use in computer grid systems for example), are its main features. Our main motivation is the theoretical and experimental research, but we have also in mind the construction of a pedagogical tool for teaching automata theory and formal languages. For the graphical visualization and interactive manipulation a new interface application, **GUItar**, is being developed. In this paper, we describe the main components of the **FAdo** system as well as the basics of the graphical interface and editor, the export/import filters and its generic interface with external systems, such as **FAdo**.

1 Introduction

The **FAdo** [pro08] project aims to provide an open source extensible high-performance software library for the symbolic manipulation of automata and other models of computation. A first implementation currently includes most standard operations for the manipulation of regular languages [MR05], a Turing machine simulator and parsing tools for context-free languages. An automata random generator package was released, based on previous theoretical work on enumeration and generation of initially connected deterministic finite automata (ICDFA) [AMR07]. Although there are several software packages for the symbolic manipulation of formal languages they either are not open source, have restricted purposes, or are no longer being maintained. Examples include: Grail+ [RW94,Yu09], Automate [CH91], Amore [JPTW90], Fire Station [FW09] and OpenFst [Ril09]. An exception to this is the Vaucanson

^{*} This work was partially funded by Fundação para a Ciência e Tecnologia (FCT) and Program POSI, and by project ASA (PTDC/MAT/65481/2006).

^{**} Marco Almeida is funded by FCT grant SFRH/BD/27726/2006.

package [LRGS04] whose basic structures, due to its orientation to more algebraic applications of automata, are too heavy for the combinatorial and algorithmic simulations we think useful for complexity studies of formal languages. JFLAP [RF06] is a specialized pedagogical tool with an extensive coverage of formal language topics taught in undergraduate computer science courses. The possibility of interactively experimenting with the construction proofs is a major feature of this system. The FAdo system was first developed for pedagogical purposes. However the necessity of easily prototyping new algorithms, testing algorithm performance with large datasets, and the combinatorial nature of formal languages representations led us to continue FAdo development. The use of Python, a high-level object-oriented language with high-level data types and dynamic typing, ensures a system which is modular, extensible, clearly and easily implemented, and portable. Specialized and optimized data structures and performance critical algorithms may be written in a low-level language like C, and easily interfaced with Python, via the Cython language extension [BB09]. Here, we will describe the main components of the FAdo system for regular languages manipulation.

GUItar is a visualization software tool for various types of automata (standard, weighted, pushdown, transducers, Turing machines, etc.). Its purposes include automatic and assisted diagram drawing, algorithm animation, interactive editing and export/import filters. Automatic graph drawing has been a very active research area and several commercial software packages are now available for general and specific applications (database design, information systems, bioinformatics, social networks, etc.) [BERT99,Gra08,JM04]. In contrast, automata diagrams (labelled multi-digraphs) require additional aesthetics and graphical constraints: left-to-right reading, initial states on the left and final states on the right, edge shapes and label placements, etc. We intend to design and implement tools for automatic drawing of automata diagrams according to common accepted aesthetics principles. As a first step, in this paper, we describe the basic **GUItar** framework that includes assisted diagram drawing, interactive editing, and export/import filters.

2 FAdo: tools for regular languages manipulation

Regular languages can be represented by regular expressions (r.e.) or finite automata, among other formalisms. Finite automata may be deterministic (DFA) or non-deterministic (NFA). In **FAdo** these representations are implemented as *Python* classes, as presented in Figure 1. The class

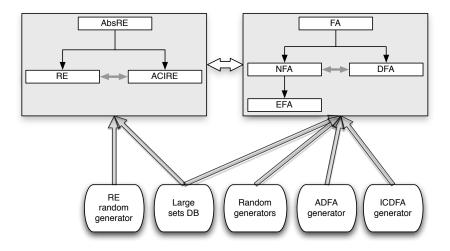


Fig. 1. FAdo classes for regular languages.

FA implements the basic structure of a finite automaton shared by DFAs and NFAs. This class also provides methods for manipulating these structures. The class DFA and NFA implements DFAs and NFAs, respectively. The class *EFA* implements generalized NFAs that are used in the conversion between finite automata and r.e. There are two representations for r.e.: the class RE implements, in a object-oriented manner, the usual inductive definition (it is elegant, but not efficient) and the class ACIRE implements irreducible regular expressions modulo ACIA, i.e., associativity of the concatenation and disjunction, commutativity of the disjunction, and *idempotence* of both disjunction and Kleene star operations. Disjunctions are represented as sets, which are efficiently implemented in Python. Concatenated r.e. are kept in an ordered list. The idempotence of the Kleene star is assured by not allowing double stared r.e. Whether or not a r.e. accepts the empty word is tabulated as a ACIRE attribute, to avoid unnecessary recursive calls. Elementary regular languages operations as union, intersection, concatenation, complementation and reverse are implemented for each class. Several conversions between these representations are implemented: $NFA \rightarrow DFA$: subset construction; $NFA \rightarrow RE$: recursive method; $EFA \rightarrow RE$: state elimination, with possible choice of state orderings; $RE \rightarrow NFA$: Thompson method, Glushkov method, follow, Brzozowski, and partial derivatives.

For DFAs several minimization algorithms are available (some with C implementations): Moore, Hopcroft, incremental algorithms of Watson and Daciuk. Brzozowski minimization is available for NFAs. Language

equivalence of two DFAs can be determined by reducing their correspondent minimal DFA to a canonical form [AMR07], or by the Hopcroft and Karp algorithm. Language equivalence of two r.e. is implemented in the *ACIRE* class using variants of a rewrite system [AMR08a]. The class *ACIRE* has also several simplification methods for r.e.

2.1 Generators and Random samples

We have designed and implemented several exact and random generators for some classes of automata and regular expressions. An exact and a uniform random generator are available for ICDFAs [AMR07]. Based on new canonical forms we also developed exact generators for acyclic (trim) deterministic finite automata (ADFA)[AMR08b], and for minimal ADFA (MADFA) [AMR08c]. For the uniform generation of random r.e. we implemented the method described by Mairson [Mai94] for the generation of context-free languages. Random (non-uniform) generators for NFAs that allow to generate initially connected NFAs (with one initial state) and to control the transition density are also implemented.

For a given number of states and symbols, the number of DFAs grows in a way that experimental tests over the complete universe quickly become impractical [AMR07]. For statistical analysis (or experimental results), a subset of manageable size from which we can make inferences or extrapolations to the whole universe may be used.

As the probability of any individual member of the universe being selected is exactly the same as any other individual member, a uniform random generator produces a true, unbiased, random sample. In order to have a reasonable sized (enough for statistically significant results), consistent, random sample readily available, we designed and implemented an SQL database to store the uniformly generated DFAs (and r.e.). We used the PostgreSQL open source relational database system [DBM08] to store the random samples of both DFAs and r.e.

Database The ICDFAs database keeps and makes available random samples of automata with $n \in \{10, 20, ..., 90, 100\}$ states, each over an alphabet of $k \in \{2, 3, 4, ..., 18, 20, 25, 30, ..., 45, 50\}$ symbols. Besides the automaton structure, the database stores some properties such as minimality, being trimmed, acyclic, etc. This allows to obtain, with a simple SQL query, some automata datasets with specific properties. For efficiency reasons, besides its unique string representation [AMR07], the database is used to store the pre-parsed internal **FAdo** representation of each ICDFA.

This avoids the need to parse an automaton's description every single time we need to manipulate it. By similar reasons, each automaton's final states set is stored in two different ways: as a comma separated list of integers and as a bitmap.

REs Database The r.e. database is similar to the ones pertaining to finite automata. Pre-parsed representations of each object is kept in the database, both in the *ACIRE* and *RE* representation, to avoid overhead parsing time in any algorithm process.

3 GUItar: interactive visualization

The **GUItar** graphical interface allows the interactive visualization of generic graph diagrams and the execution of external graph manipulation tools. It is implemented with the *wxPython* [SRZD06] graphical toolkit. Figure 2 shows the interactive diagram editor. The basic frame has a menu bar, a tool bar, and a notebook that manipulates multiple pages. The menu bar and the tool bar are dynamically built from XML [Con08a] configuration files and event handler files, allowing an easy extensibility and modularity. Each notebook page contains a canvas for diagram drawing and manipulation. The canvas is based on the wxPython's Floatcanvas component [Bar08] which allows to draw and to interact with graphic objects. It provides zooming, panning and binding mouse clicks on object to callbacks. It allows the addition of new objects and to alter its interactive behavior. To draw graph transitions a new *FloatCanvas* object called ArrowSpline was created. This object defines splines with or without arrow heads. It allows the access to the spline interpolation points, which was not possible in the native implementation. The main classes of **GUItar** are presented in Figure 3, and are summarized in the next subsections.

3.1 Drawing a graph

A graph is defined by a set of nodes and a set of edges. The class *Draw-Graph* allows the display and the editing of a graph diagram, and its main components are a canvas, a set of node objects, a set of edge objects and a grid. Nodes and edges can be added, edited, moved or deleted. Node labels can be automatically generated according to a given specification. The grid uses a general coordinate system to manage node positions and prevent objects to overlap. Each object can occupy several grid cells. To assist diagram editing a specialized graphical user interface (GUI) mode,

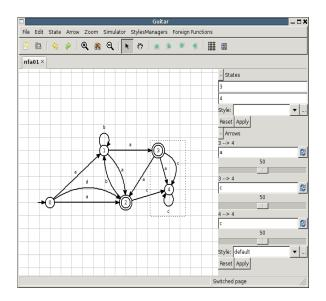


Fig. 2. GUItar graphical interface.

a draw assistant and an undo/redo manager were implemented. Objects properties can be inspected and changed in the *properties panel*.

Nodes The *Node* class has an identifier (ID), a position, canvas objects and a style. This class has methods to change node position and to determine borders for docking edges.

Edges The *Edge* class has an ID, an origin and an target nodes, a canvas *ArrowSpline* object, and a label object (with side and position). This class has methods to edit *ArrowSpline* control points, change nodes dock points and change label location.

Labels A label can be simple (text string) or composed of several components.

Embeddings The embedding is the layout of the nodes and edges in the plane. Currently a integer coordinate embedding is provided.

Editing Mode The *GUIFAMode* class implements an user interface that allows several interactions with the graphical objects, essentially mouse based events, such as addition, deletion, selection, or movement of objects, as well as activation of pop-up menus. It also provides movement in the canvas viewport. The *DrawAssistant* class helps to place the edges and the loops. The edges can be edited by dragging their control points freely or using stepwise movements. To support undo and redo actions, the Undo/Redo manager assigns an ID to each kind of action, a method that

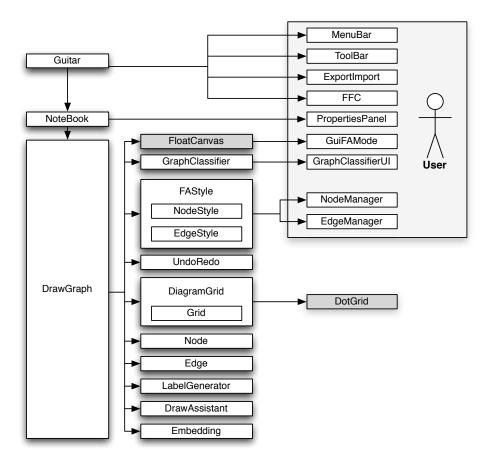


Fig. 3. A GUItar overview.

handles the undo event, and the ID of the reverse action. The handler method receives as an argument the information needed to undo/redo the action. For each performed action, its ID and the information that the Undo handler method needs are pushed into the Undo stack. The Undo and the Redo methods pop an action from the stack and call the handler method with the appropriated information.

Complex style managers In general, automata diagrams provide several graphical information on state or transition representations. For instance, an initial state representation can have a side arrow, or a final state representation can have a doubled line border. Instead of having a few special styles built-in, **GUItar** provides a *Node Style Manager* that allows the construction of node styles with complex graphical objects. A node style can have several graphic objects, as components. Two of these are mandatory: the *primary* object and the *primary* label. Primary objects must be ellipses or rectangles, and they ensure that there is always a docking object for the edges. The primary label must be text. For each object, its usual style properties such as line color, line width, line style, fill color, fill style, sizes, fonts, etc. can be defined. A node style can be previewed while it is being defined (or edited), and saved in the **GUItar** internal database. A set of tags (key/value pairs) may also be associated with each node style. The *Edge Style Manager* permits the definition of edge styles. An edge style is characterized by the graphical properties of the edge's *ArrowSpline* canvas object. It is possible to specify the number of heads and their shapes, line style properties, and loop properties.

Graph Classifier The *GraphClassifer* class allows the definition of graph classes by specifying graphic properties of each object. The *Graph-ClassificationUI* class provides an user interface to visualize and to create new classes. *Graph, digraph,* or *multidigraph* are the default classes.

Automatic graph drawing A simple layout algorithm for visualizing graphs without any embedding information is implemented. An automatic placement based on physical forces simulation is also available.

3.2 Foreign Function Calls

GUItar provides a generic foreign function calls (FFC) interface between the diagram graphical editor and external manipulation tools, as the **FAdo** toolkit. The FFCs have two components: a description on a XML configuration file and a Python module. The description includes the module path and the methods that will be imported by **GUItar**. Each method must have a name, a return type, and, for each argument its type and a possible default value. Each module may have a menu in the main **GUItar**'s frame, or be accessed from a general FFC menu. At startup, **GUItar** loads the FFC configurations and builds the FFC menus.

3.3 Export/Import

Diagram descriptions and embeddings are saved in a XML format that was defined as a dialect of the GraphML language [Gro08]. GraphML is a simple language to describe the structural properties of a graph and has a flexible extension mechanism to add application-specific data. Extensions are provided by a key/data mechanism that can be added to each graph element. For efficiency reasons, for the **GUItar** internal information our dialect encodes this mechanism directly. A fragment of the **GUItar** Relax NG schema, is presented below, where diag_data represent the embedding information, and draw_data correspond to general drawing information.

```
include "styles.rnc"
                                  graph_diag,
guitar = element guitar {
                                  graph_class,
  attribute version {text},
                                  style*
                                }
  graph*
}
                                node_diag = element diag_data {
graph = element graph {
                                    attribute x {text},
  attribute id {text},
                                    attribute y {text}}
  element node {
                                node_draw = element draw_data {
    attribute id {text},
                                    attribute style {text},
    label,
                                    attribute x {text},
    node_diag,
                                    attribute y {text} }
    node_draw,
                                node_auto = element auto_data {
    node_automata
                                    attribute initial \{1 \mid 0\},\
}*.
                                    attribute final {1 | 0} }
                                edge_draw = element draw_data {
  element edge {
    attribute id {text},
                                    attribute style {text},
    attribute source {text},
                                    element point{
    attribute target {text},
                                        attribute x {text},
                                        attribute y {text}} * }
    label,
    edge_diag,
                                label = element label {
    edge_draw
                                   attribute type {"sim"|"com"},
}*,
                                   (dict*|text),
                                   label_draw }
```

GUItar exports its objects in three other formats: basic GraphML, dot and Vaucanson-g [LS08]. **GUItar** can also import from GraphML and **FAdo** automata format. These export/import methods are implemented as XSLT transformations [Con08b] from the **GUItar** format. We are developing XSLT transformations for the fsmxml format [Gro09].

4 Conclusions

The development of a solid and reliable symbolic manipulation package for formal languages is not a simple task. Being written in a high-level programming language and kept in an free software license promotes its usability by the scientific community. Visualization tools, and specially automatic drawing of automata diagrams, are challenging and important for both research and pedagogical purposes.

References

- [AMR07] M. Almeida, N. Moreira, and R. Reis. Enumeration and generation with a string automata representation. *Theoret. Comput. Sci.*, 387(2):93–102, 2007.
- [AMR08a] M. Almeida, N. Moreira, and R. Reis. Antimirov and Mosses's rewrite system revisited. In O. Ibarra and B. Ravikumar, editors, CIAA 2008, number 5448 in LNCS, pages 46–56. Springer-Verlag, 2008.

- [AMR08b] M. Almeida, N. Moreira, and R. Reis. Exact generation of acyclic deterministic finite automata. In DCFS'08, Charlottetown, Canada, 2008.
- [AMR08c] M. Almeida, N. Moreira, and R. Reis. Exact generation of minimal acyclic deterministic finite automata. I. J. of F. of Com. Sci., 19(4):751–765, 2008.
- [Bar08] C. Barker. Floatcanvas. http://morticia.cs.dal.ca/FloatCanvas/, Access date:1.12.2008.
- [BB09] S. Behnel and R. Bradshaw. Cython: C-extensions for Python. http://www.cython.org/, Access date:03.01.2009.
- [BERT99] G. Battista, P. Eades, R.Tamassia, and I. G. Tolli. *Graph Drawing, Algorithms for the Visualisation of Graphs.* Prentice Hall, 1999.
- [CH91] J. M. Champarnaud and G. Hanset. AUTOMATE, a computing package for automata and finite semigroups. J. of Symb. Comput., 12:197–220, 1991.
- [Con08a] World Wide Web Consortium. XML specification WWW page. http://www.w3.org/TR/xml, Access date:1.12.2008.
- [Con08b] World Wide Web Consortium. XSLT specification WWW page. http://www.w3.org/TR/xslt, Access date:1.12.2008.
- [DBM08] PostgreSQL DBMS. PostgreSQL website. http://www.postgressql.org, Access date:1.12.2008.
- [FW09] M. Frishert and B. W. Watson. Fire Station. http://www.fastar.org/, Access date:1.4.2009.
- [Gra08] Graphviz Graph Visualization Software. The dot language. http://www.graphviz.org/, Access date:1.12.2008.
- [Gro08] GraphML Working Group. Graphml file format. http://graphml.graphdrawing.org/, Access date: 01.12.2008.
- [Gro09] Vaucanson Group. FSMXML format. http://www.lrde.epita.fr/cgibin/twiki/view/Vaucanson/XML, Access date:1.3.2009.
- [JM04] M. Jünger and P. Mutzel, editors. Graph Drawing Software. Mathematics and visualization. Springer-Verlag, 2004.
- [JPTW90] V. Jansen, A. Potthoff, W. Thomas, and U. Wermuth. A short guide to the AMoRE system. Aachener informatik-berichte (90) 02, Lehrstuhl fur Informatik II, Universitat Aachen, January 1990.
- [LRGS04] S. Lombardy, Y. Régis-Gianas, and J. Sakarovitch. Introducing Vaucanson. Theoret. Comput. Sci., 328:77–96, 2004.
- [LS08] S. Lombardy and J. Sakarovitch. Vaucanson-G. http://igm.univ-mlv.fr/ lombardy/, Access date:1.12.2008.
- [Mai94] H. G. Mairson. Generating words in a context-free language uniformly at random. *Information Processing Letters*, 49:95–99, 1994.
- [MR05] N. Moreira and R. Reis. Interactive manipulation of regular objects with FAdo. In *ITiCSE 2005*, pages 335–339. ACM, 2005.
- [pro08] FAdo project. FAdo: tools for formal languages manipulation. http://www.ncc.up.pt/FAdo, Access date:1.12.2008.
- [RF06] S. Rodger and T. Finlea. JFLAP An Interactive Formal Languages and Automata Package. Jones and Bartlett, 2006.
- [Ril09] M. Riley. OpenFst. http://www.openfst.org, Access date:1.4.2009.
- [RW94] D. Raymond and D. Wood. Grail: A C++ Library for automata and expressions. J. Symb. Comp., 17(4):341–350, 1994.
- [SRZD06] Julian Smart, Robert Roebling, Vadim Zeitlin, and Robin Dunn. wxWidgets 2.6.3: A portable C++ and Python GUI toolkit, 2006.
- [Yu09] S. Yu. Grail+. http://www.csd.uwo.ca/Research/grail/, Access date:1.3.2009.