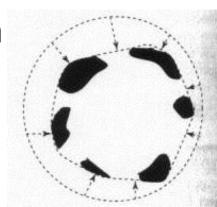




Fitting: Deformable contours

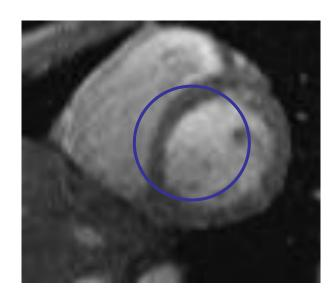
Computer Vision, FCUP, 2012
Miguel Coimbra
Slides by Prof. Kristen Grauman



Deformable contours

a.k.a. active contours, snakes

Given: initial contour (model) near desired object

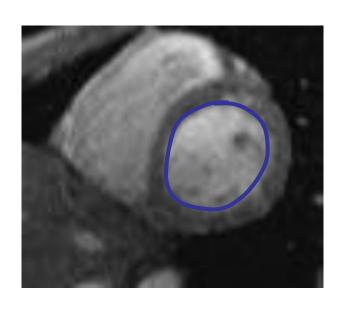


Deformable contours

a.k.a. active contours, snakes

Given: initial contour (model) near desired object

Goal: evolve the contour to fit exact object boundary

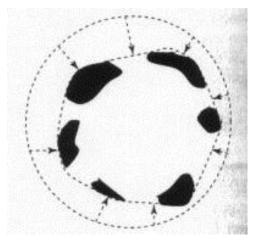


Main idea: elastic band is iteratively adjusted so as to

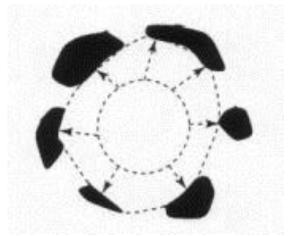
- be near image positions with high gradients, and
- satisfy shape "preferences" or contour priors

Deformable contours: intuition



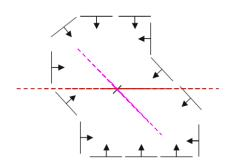


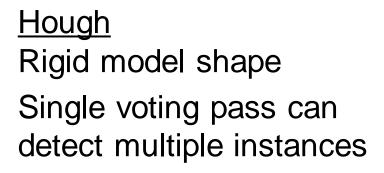




Deformable contours vs. Hough

Like generalized Hough transform, useful for shape fitting; but








Deformable contours Prior on shape types, but shape iteratively adjusted (*deforms*) Requires initialization nearby One optimization "pass" to fit a single contour



 Some objects have similar basic form but some variety in the contour shape.



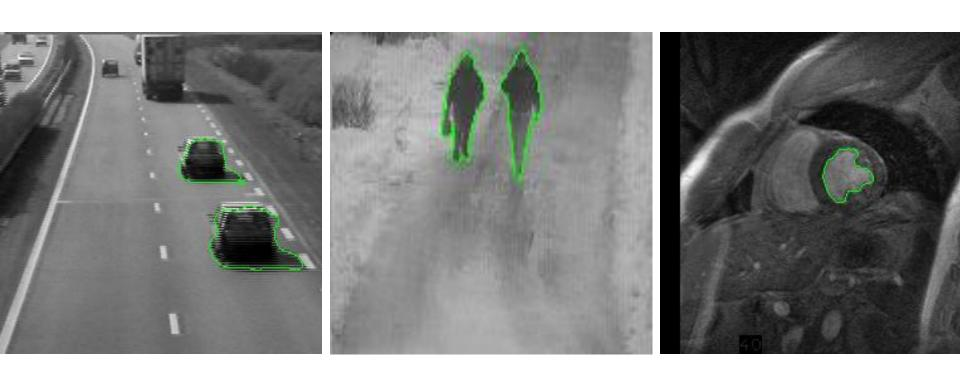
 Non-rigid, deformable objects can change their shape over time, e.g. lips, hands...







Non-rigid, deformable objects can change their shape over time, e.g. lips, hands...



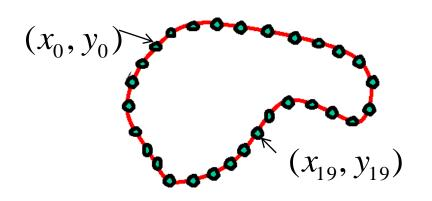
 Non-rigid, deformable objects can change their shape over time.

Aspects we need to consider

- Representation of the contours
- Defining the energy functions
 - External
 - Internal
- Minimizing the energy function
- Extensions:
 - Tracking
 - Interactive segmentation

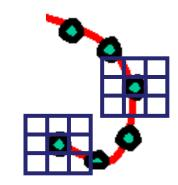
Representation

 We'll consider a discrete representation of the contour, consisting of a list of 2d point positions ("vertices").



$$\nu_i = (x_i, y_i),$$
for $i = 0, 1, ..., n-1$

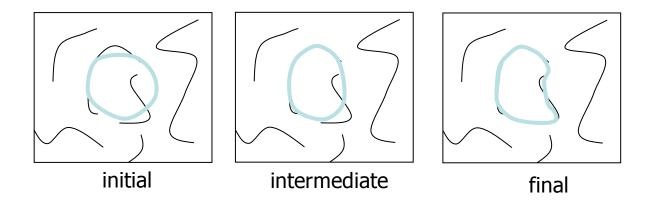
 At each iteration, we'll have the option to move each vertex to another nearby location ("state").



Fitting deformable contours

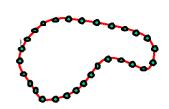
How should we adjust the current contour to form the new contour at each iteration?

- Define a cost function ("energy" function) that says how good a candidate configuration is.
- Seek next configuration that minimizes that cost function.



Energy function

The total energy (cost) of the current snake is defined as:



$$E_{total} = E_{internal} + E_{external}$$

Internal energy: encourage *prior* shape preferences: e.g., smoothness, elasticity, particular known shape.


External energy ("image" energy): encourage contour to fit on places where image structures exist, e.g., edges.

A good fit between the current deformable contour and the target shape in the image will yield a **low** value for this cost function.

External energy: intuition

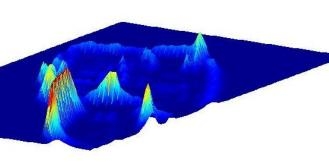
- Measure how well the curve matches the image data
- "Attract" the curve toward different image features
 - Edges, lines, texture gradient, etc.

External image energy



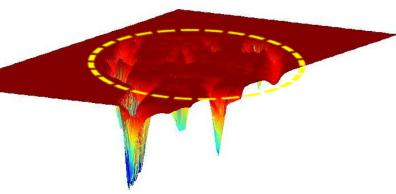
How do edges affect "snap" of rubber band?

Think of external energy from image as gravitational pull towards areas of high contrast



Magnitude of gradient

$$G_{x}(I)^{2}+G_{y}(I)^{2}$$





- (Magnitude of gradient)

$$-\left(G_{\scriptscriptstyle X}(I)^2+G_{\scriptscriptstyle Y}(I)^2\right)_{\scriptscriptstyle \mathsf{Kfisten}}$$
 Graumai

External image energy

• Gradient images $G_x(x, y)$ and $G_y(x, y)$





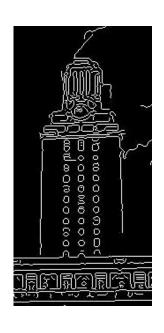
External energy at a point on the curve is:

$$E_{external}(v) = -(|G_x(v)|^2 + |G_y(v)|^2)$$

External energy for the whole curve:

$$E_{external} = -\sum_{i=0}^{n-1} |G_x(x_i, y_i)|^2 + |G_y(x_i, y_i)|^2$$

Internal energy: intuition







What are the underlying boundaries in this fragmented edge image?

And in this one?

Internal energy: intuition

A priori, we want to favor **smooth** shapes, contours with **low curvature**, contours similar to a **known shape**, etc. to balance what is actually observed (i.e., in the gradient image).





Internal energy

For a *continuous* curve, a common internal energy term is the "bending energy".

At some point v(s) on the curve, this is:

$$E_{internal}(v(s)) = \alpha \left| \frac{dv}{ds} \right|^{2} + \beta \left| \frac{d^{2}v}{d^{2}s} \right|^{2}$$
Tension Stiffness

Tension, Elasticity

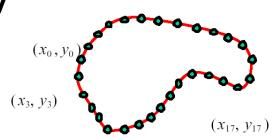
Stiffness, Curvature





Internal energy

• For our discrete representation,



$$v_i = (x_i, y_i)$$
 $i = 0 \dots n-1$

$$\frac{dv}{ds} \approx v_{i+1} - v_i \qquad \frac{d^2v}{ds^2} \approx (v_{i+1} - v_i) - (v_i - v_{i-1}) = v_{i+1} - 2v_i + v_{i-1}$$

Matentinese egg ther inetimes le lative to position --- not spatial image gradients.

$$E_{internal} = \sum_{i=0}^{n-1} \alpha \| v_{i+1} - v_i \|^2 + \beta \| v_{i+1} - 2v_i + v_{i-1} \|^2$$

Why do these reflect tension and curvature?

Example: compare curvature

$$E_{curvature}(v_i) = \|v_{i+1} - 2v_i + v_{i-1}\|^2$$

$$= (x_{i+1} - 2x_i + x_{i-1})^2 + (y_{i+1} - 2y_i + y_{i-1})^2$$

(2,5)

$$(3-2(2)+1)^2 + (1-2(5)+1)^2$$

= $(-8)^2 = 64$

$$(3-2(2) + 1)^2 + (1-2(2) + 1)^2$$

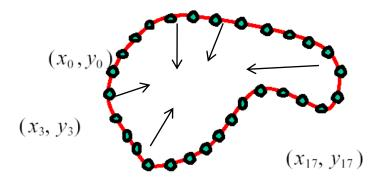
= $(-2)^2 = 4$

Penalizing elasticity

 Current elastic energy definition uses a discrete estimate of the derivative:

$$E_{elastic} = \sum_{i=0}^{n-1} \alpha \| v_{i+1} - v_i \|^2$$

$$= \alpha \cdot \sum_{i=0}^{n-1} (x_{i+1} - x_i)^2 + (y_{i+1} - y_i)^2$$



What is the possible problem with this definition?

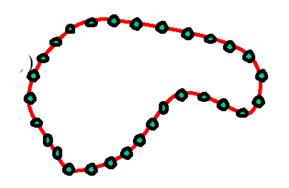
Penalizing elasticity

 Current elastic energy definition uses a discrete estimate of the derivative:

$$E_{elastic} = \sum_{i=0}^{n-1} \alpha \|v_{i+1} - v_i\|^2$$

Instead:

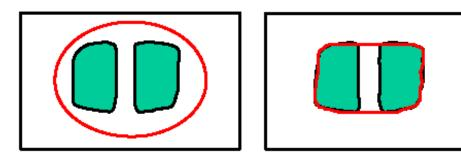
$$= \alpha \cdot \sum_{i=0}^{n-1} \left((x_{i+1} - x_i)^2 + (y_{i+1} - y_i)^2 - \overline{d} \right)^2$$

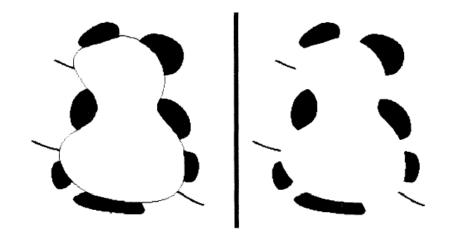


where *d* is the average distance between pairs of points – updated at each iteration.

Dealing with missing data

 The preferences for low-curvature, smoothness help deal with missing data:



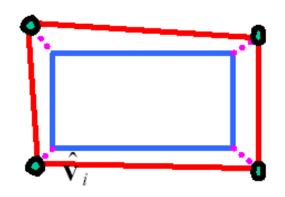


Illusory contours found!

[Figure from Kass et al. 1987]

Extending the internal energy: capture shape prior

 If object is some smooth variation on a known shape, we can use a term that will penalize deviation from that shape:



$$E_{internal} += \alpha \cdot \sum_{i=0}^{n-1} (\nu_i - \hat{\nu}_i)^2$$

where $\{\hat{v_i}\}$ are the points of the known shape.

Total energy: function of the weights


$$E_{total} = E_{internal} + \gamma E_{external}$$

$$E_{external} = -\sum_{i=0}^{n-1} |G_x(x_i, y_i)|^2 + |G_y(x_i, y_i)|^2$$

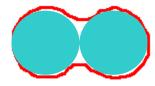
$$E_{internal} = \sum_{i=0}^{n-1} \left(\alpha \right) \left(\overline{d} - \| \nu_{i+1} - \nu_i \| \right)^2 + \beta \| \nu_{i+1} - 2\nu_i + \nu_{i-1} \|^2$$

Total energy: function of the weights

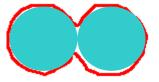
• e.g., α weight controls the penalty for internal elasticity







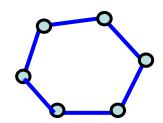
medium lpha



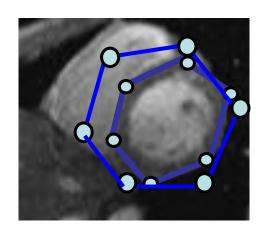
small lpha

Recap: deformable contour

- A simple elastic snake is defined by:
 - A set of *n* points,
 - An internal energy term (tension, bending, plus optional shape prior)
 - An external energy term (gradient-based)



- To use to segment an object:
 - Initialize in the vicinity of the object
 - Modify the points to minimize the total energy

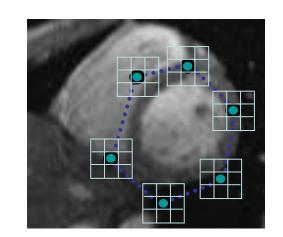


Energy minimization

- Several algorithms have been proposed to fit deformable contours.
- We'll look at two:
 - Greedy search
 - Dynamic programming (for 2d snakes)

Energy minimization: greedy

- For each point, search window around it and move to where energy function is minimal
 - Typical window size, e.g., 5 x 5 pixels
- Stop when predefined number of points have not changed in last iteration, or after max number of iterations



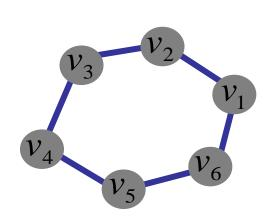
Note:

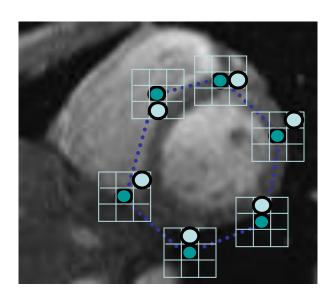
- Convergence not guaranteed
- Need decent initialization

Energy minimization

- Several algorithms have been proposed to fit deformable contours.
- We'll look at two:
 - Greedy search
 - Dynamic programming (for 2d snakes)

Energy minimization: dynamic programming





With this form of the energy function, we can minimize using dynamic programming, with the *Viterbi* algorithm.

Iterate until optimal position for each point is the center of the box, i.e., the snake is optimal in the local search space constrained by boxes.

Fig from Y. Boykov [Amini, Weymouth, Jain, 1990]

Energy minimization: dynamic programming

 Possible because snake energy can be rewritten as a sum of pair-wise interaction potentials:

$$E_{total}(v_1,...,v_n) = \sum_{i=1}^{n-1} E_i(v_i,v_{i+1})$$

• Or sum of triple-interaction potentials.

$$E_{total}(v_1, ..., v_n) = \sum_{i=1}^{n-1} E_i(v_{i-1}, v_i, v_{i+1})$$

Snake energy: pair-wise interactions

$$E_{total}(x_1,...,x_n,y_1,...,y_n) = -\sum_{i=1}^{n-1} |G_x(x_i,y_i)|^2 + |G_y(x_i,y_i)|^2$$

+
$$\alpha \cdot \sum_{i=1}^{n-1} (x_{i+1} - x_i)^2 + (y_{i+1} - y_i)^2$$

Re-writing the above with $v_i = (x_i, y_i)$:

$$E_{total}(v_1, ..., v_n) = -\sum_{i=1}^{n-1} \|G(v_i)\|^2 + \alpha \cdot \sum_{i=1}^{n-1} \|v_{i+1} - v_i\|^2$$

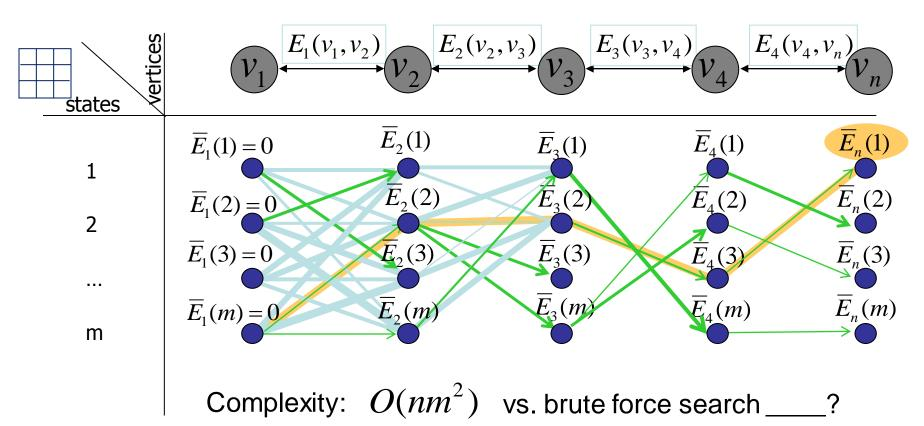
$$E_{total}(v_1,...,v_n) = E_1(v_1,v_2) + E_2(v_2,v_3) + ... + E_{n-1}(v_{n-1},v_n)$$

where
$$E_i(v_i, v_{i+1}) = -\|G(v_i)\|^2 + \alpha \|v_{i+1} - v_i\|^2$$


Viterbi algorithm


Main idea: determine optimal position (state) of predecessor, for each possible position of self. Then backtrack from best state for last vertex.

$$E_{total} = E_1(v_1, v_2) + E_2(v_2, v_3) + \dots + E_{n-1}(v_{n-1}, v_n)$$



Energy minimization: dynamic programming





With this form of the energy function, we can minimize using dynamic programming, with the *Viterbi* algorithm.

Iterate until optimal position for each point is the center of the box, i.e., the snake is optimal in the local search space constrained by boxes.

Fig from Y. Boykov [Amini, Weymouth, Jain, 1990]

Energy minimization: dynamic programming

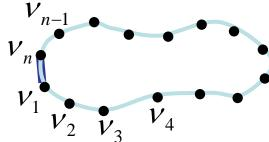
DP can be applied to optimize an open ended snake

$$E_1(v_1, v_2) + E_2(v_2, v_3) + \dots + E_{n-1}(v_{n-1}, v_n)$$



For a closed snake, a "loop" is introduced into the total energy.

$$E_1(v_1, v_2) + E_2(v_2, v_3) + \dots + E_{n-1}(v_{n-1}, v_n) + E_n(v_n, v_1)$$



Work around:

- 1) Fix v_1 and solve for rest.
- 2) Fix an intermediate node at its position found in (1), solve for rest.

Aspects we need to consider

- Representation of the contours
- Defining the energy functions
 - External
 - Internal
- Minimizing the energy function
- Extensions:
 - Tracking
 - Interactive segmentation

Tracking via deformable contours

- 1. Use final contour/model extracted at frame *t* as an initial solution for frame *t*+1
- 2. Evolve initial contour to fit exact object boundary at frame *t*+1
- 3. Repeat, initializing with most recent frame.



Tracking Heart Ventricles (multiple frames)

Tracking via deformable contours





<u>Visual Dynamics Group</u>, Dept. Engineering Science, University of Oxford.

Applications: Traffic monitoring

Human-computer interaction

Animation

Surveillance


Computer assisted diagnosis in medical imaging

3D active contours



Limitations

May over-smooth the boundary



Cannot follow topological changes of objects



Limitations

• External energy: snake does not really "see" object boundaries in the image unless it gets very close to it.

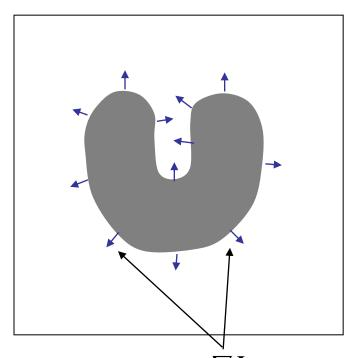



image gradients abla I are large only directly on the boundary



Distance transform

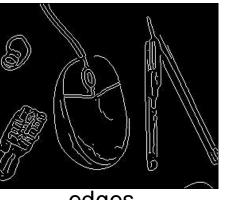
 External image can instead be taken from the distance transform of the edge image.



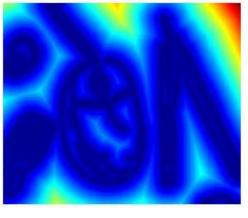
original



-gradient



edges



distance transform

Value at (x,y) tells how far that position is from the nearest edge point (or other binary mage structure)

>> help bwdist Kristen Grauman

Deformable contours: pros and cons

Pros:

- Useful to track and fit non-rigid shapes
- Contour remains connected
- Possible to fill in "subjective" contours
- Flexibility in how energy function is defined, weighted.

Cons:

- Must have decent initialization near true boundary, may get stuck in local minimum
- Parameters of energy function must be set well based on prior information

Summary

- Deformable shapes and active contours are useful for
 - Segmentation: fit or "snap" to boundary in image
 - Tracking: previous frame's estimate serves to initialize the next
- Fitting active contours:
 - Define terms to encourage certain shapes, smoothness, low curvature, push/pulls, ...
 - Use weights to control relative influence of each component cost
 - Can optimize 2d snakes with Viterbi algorithm.
- Image structure (esp. gradients) can act as attraction force for interactive segmentation methods.