# Computer Vision – TP13 Advanced Deep Learning Topics

Miguel Coimbra, Francesco Renna



## Outline

- Autoencoders
- Deep learning for segmentation

## Outline

- Autoencoders
- Deep learning for segmentation

# Supervised vs. Unsupervised

#### Supervised learning

- We have access to a set of training data for which we know the correct class/answer
- Training data: $\{(x_i, y_i)\}_{i=1}^N$
- $x_i$ : data (e.g., image)
- $y_i$ : label

#### Examples

- Image classification
- Image segmentation
- Object detection
- Etc.







GRASS, CAT,

Object Detection

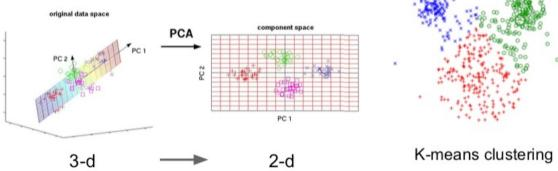
Semantic Segmentation



# Supervised vs. Unsupervised

- Unsupervised learning
  - Discover hidden structures in the data
  - Training data: $\{x_i\}_{i=1}^N$
  - x<sub>i</sub>: only data (e.g., image), no label!

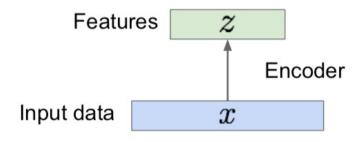
- Examples
  - Clustering
  - Dimensionality reduction
  - Generative models
  - Etc.





- Objective
  - Find representative features of the data
- Unsupervised learning
  - No data labels required
- Simple idea
  - Learn a representation of the data and try to recover the original data from that!

Representative features

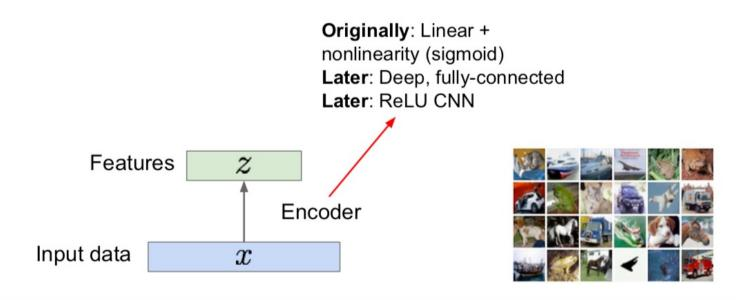




Fei-Fei Li & Justin Johnson & Serena Yeung



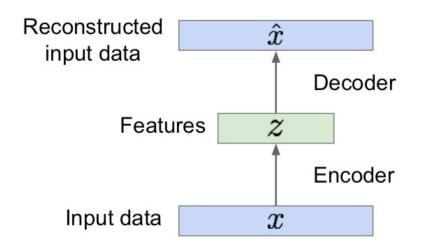
Representative features




Fei-Fei Li & Justin Johnson & Serena Yeung



Reconstruction

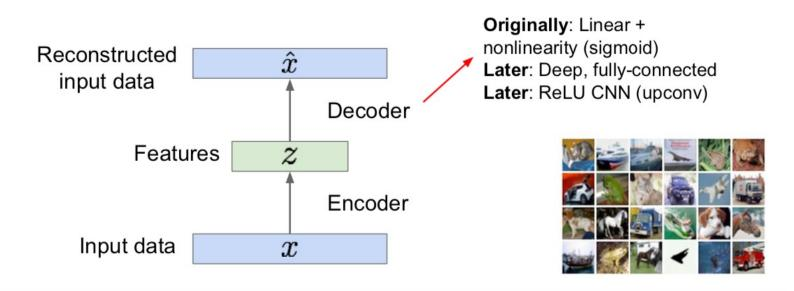




Fei-Fei Li & Justin Johnson & Serena Yeung



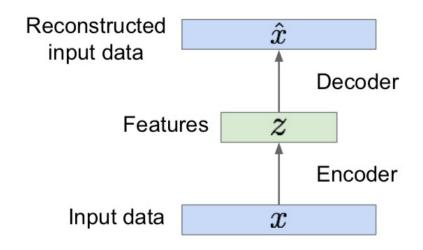
Reconstruction

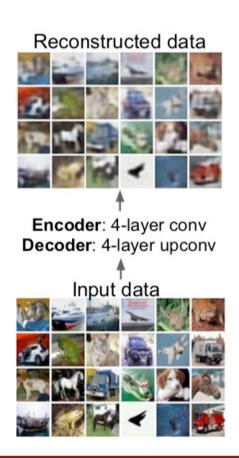


Fei-Fei Li & Justin Johnson & Serena Yeung



Reconstruction

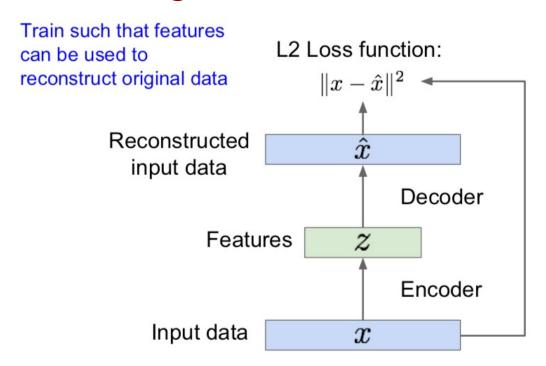


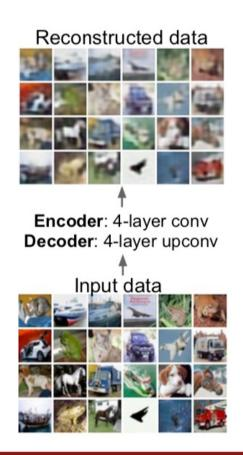


Fei-Fei Li & Justin Johnson & Serena Yeung



#### Training

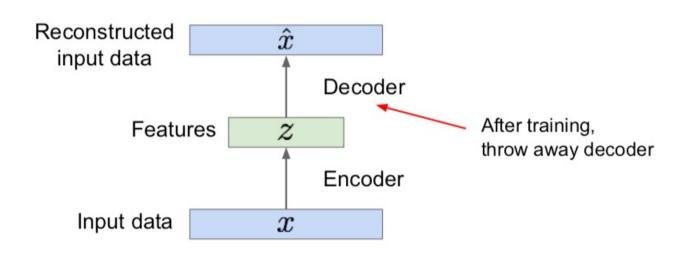




Fei-Fei Li & Justin Johnson & Serena Yeung



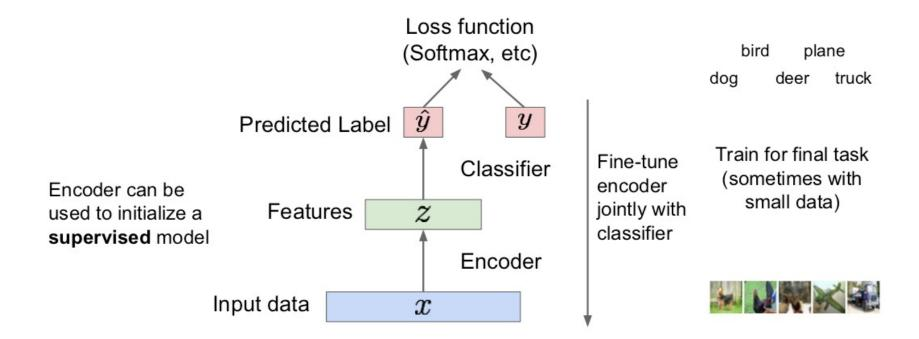
Use the learned features for other tasks!



Fei-Fei Li & Justin Johnson & Serena Yeung



Use the learned features for other tasks!



Fei-Fei Li & Justin Johnson & Serena Yeung



#### Avoid trivial solutions

- Undercomplete: dim(z) << dim(x)</li>
  - Forces to capture the most salient features
  - Dimensionality reduction
  - Capture meaningful factors of variation
- Regularized
  - Encourage the model to have some properties

## Sparse Autoencoders

Code sparsity

$$LOSS = \|x - \hat{x}\|_{2}^{2} + \|z\|_{1}$$

- Helps learning good features for classification
- Forces a (Laplace) prior on latent representation
- Different from weight regularization! Why?

## Denoising Autoencoders

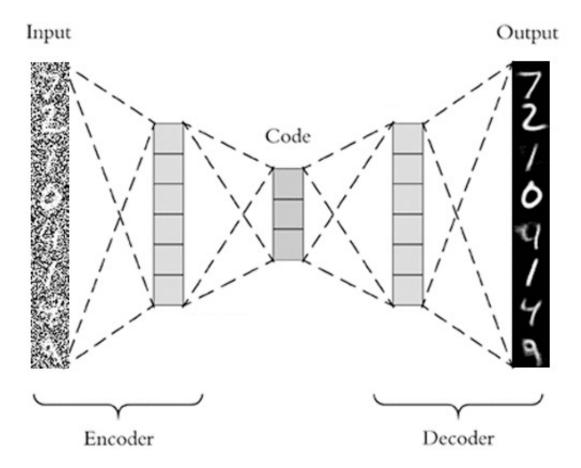
#### Definition

- Encoder function: z = E(x)
- Decoder function:  $\hat{x} = D(z)$
- Noisy version of data:  $\tilde{x} = x + noise$
- Denoising autoencoder:

$$LOSS_{den} = ||x - D(E(\tilde{x}))||_2^2$$

Implicitly learns the structure of the data

## Denoising Autoencoders



https://www.pyimagesearch.com/2020/02/24/denoising-autoencoders-with-keras-tensorflow-and-deep-learning/



## Autoencoder Applications

- Dimensionality reduction
- Denoising
- Information retrieval
  - Low-dimensional, binary code (semantic hashing)
- Generative models
  - Variational autoencoders (VAEs)

- Idea: we can use the autoencoder approach to generate data from a specific distribution
- Training: data sampled from such distribution
- Use autoencoder to generate the statistical description of the data

- Generative model:
  - Given a set of training data, learn their distribution in order to generate new data from a similar distribution



Training data  $\sim p_{data}(x)$ 



Generated samples  $\sim p_{model}(x)$ 

Want to learn  $p_{model}(x)$  similar to  $p_{data}(x)$ 

#### Idea

 Encoder and decoder provide distributions (their parameters), not data points!

#### Assumptions

- Training data  $\{x_i\}_{i=1}^N$
- -p(z) Gaussian distribution
- -p(x|z) Gaussian distribution (Encoder)
- p(z|x) approximated by a Gaussian distribution (Decoder)



#### Training

– Use a variational lower bound of the loglikelihood  $\log p(x_i)$ 

#### Generate data

- Sample z from a Gaussian prior
- Use decoder to get (Gaussian) p(x|z)
- Sample x|z from p(x|z)

## Outline


- Autoencoders
- Deep learning for segmentation

# Semantic Segmentation

- Separation of the image in different areas
  - Objects
  - Areas with similar visual or semantic characteristics

First classify each pixel, and only then form regions (much harder!!)







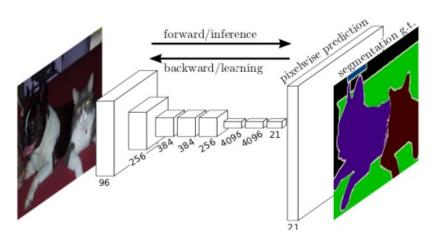
# Deep Learning Semantic Segmentation

- Basic idea: use deep learning models to classify pixels with semantic labels
  - Can we simply use CNN architectures previously presented for classification?

 More demanding task than image classification

# Fully Convolutional Networks

- Remove fully connected layers from existing CNN models (e.g., VGG16)
  - Variable size input
  - Output can have same size of input. (Why?)



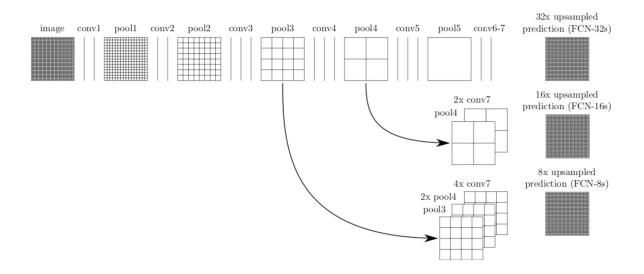
J. Long, E. Shelhamer, and T. Darrell, "Fully convolutional networks for semantic segmentation," in IEEE Conference on Computer Vision and Pattern Recognition, 2015, pp. 3431–3440.





## Fully Convolutional Networks

- Upsampling/Skip connections
  - Project information to image domain
  - Keep global information





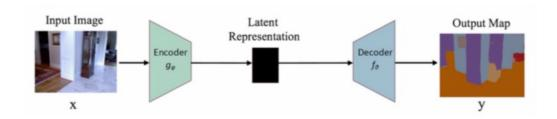
# Fully Convolutional Networks

#### Limitations:

- Too complex for real time segmentation
- Global information not efficiently managed
- Not easily generalizable to 3D data

#### **Encoder-Decoder Models**

- Encoder-decoder architectures
  - Similar to autoencoders architectures
  - Leverage latent representation
  - But require labels to train (supervised)

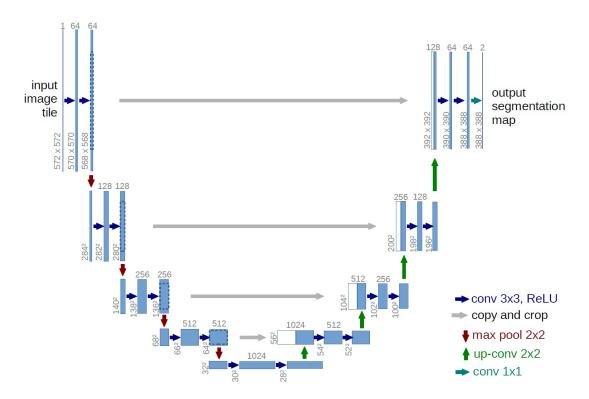


Minaee S, Boykov YY, Porikli F, Plaza AJ, Kehtarnavaz N, Terzopoulos D. Image segmentation using deep learning: A survey. IEEE Transactions on Pattern Analysis and Machine Intelligence. 2021 Feb 17



## **U-Net**

2D segmentation

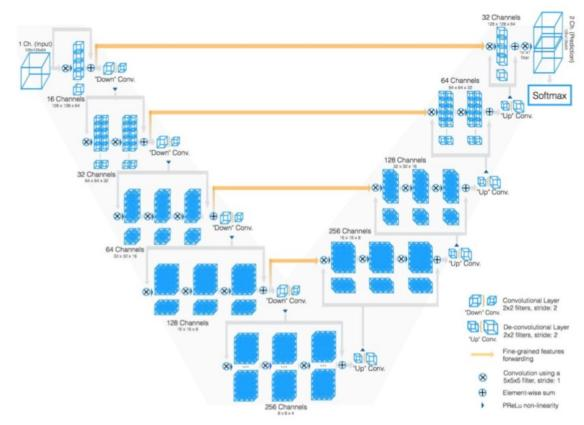


O. Ronneberger, P. Fischer, and T. Brox. "U-net:
Convolutional networks for biomedical image segmentation."
In International Conference on Medical image computing and computer-assisted intervention, pp. 234-241.
Springer, Cham, 2015.



#### V-Net

3D segmentation



F. Milletari, N. Navab, and S.-A. Ahmadi, "V-Net: Fully convo- lutional neural networks for volumetric medical image segmentation," in International Conference on 3D Vision. IEEE, 2016, pp. 565–571.



#### **Encoder-Decoder Models**

- Extensively used in as state-of-the-art for different fields
  - "General" image segmentation
  - Autonomous driving
  - Medical and biomedical image segmentation
- Limitations
  - Potential loss of fine-grained image information

# Training

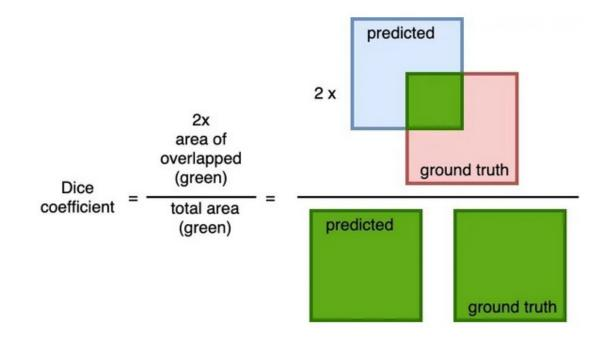
- Pixel classification
  - Pixel-level cross-entropy loss

$$CE_{loss} = -\frac{1}{N} \sum_{n=1}^{N} p_n \log q_n + (1 - p_n) \log(1 - q_n)$$

- Problem
  - Not very effective for highly imbalanced data

## **Training**

#### Dice coefficient



https://datascience.stackexchange.com/questions/75708/neural-network-probability-output-and-loss-function-example-dice-loss





# **Training**

Dice loss

$$DICE_{loss} = 1 - \frac{2\sum_{n=1}^{N} p_n q_n + \varepsilon}{\sum_{n=1}^{N} p_n + \sum_{n=1}^{N} q_n + \varepsilon}$$

 More robust against imbalanced data and directly related to "similarity" between the output segmentation map and true segmentation map

#### Resources

- F.F. Li, J. Johnson, S. Young. Convolutional Neural Networks for Visual Recognition, Stanford University, 2017
  - Lecture 13- "Generative models"
  - http://cs231n.stanford.edu/slides/2017/cs231n\_2017\_l ecture13.pdf
- I. Goodfellow, Y. Bengio, and A. Courville. Deep learning. Cambridge: MIT press, 2016.
  - Chapter 14 "Autoencoders"
  - Chapter 20 "Deep Generative Models"

